



Experimental & data Analysis

- 1. XAFS data analysis software
- 2. From XAS to XAFS: how to deal with the data
- 3. Training: EXAFS data refinement

4. Training: Linear combination analysis of XANES

Contacts:

Prof. Carlo Meneghini

Dip. Di Scienze, Università Roma Tre, Roma

carlo.meneghini@uniroma3.it



XIV School on Synchrotron Radiation: Fundamentals, Methods and Applications Muggia, Italy / 18-29 September 2017

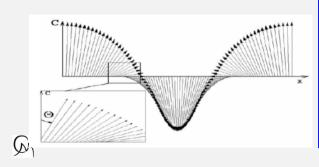


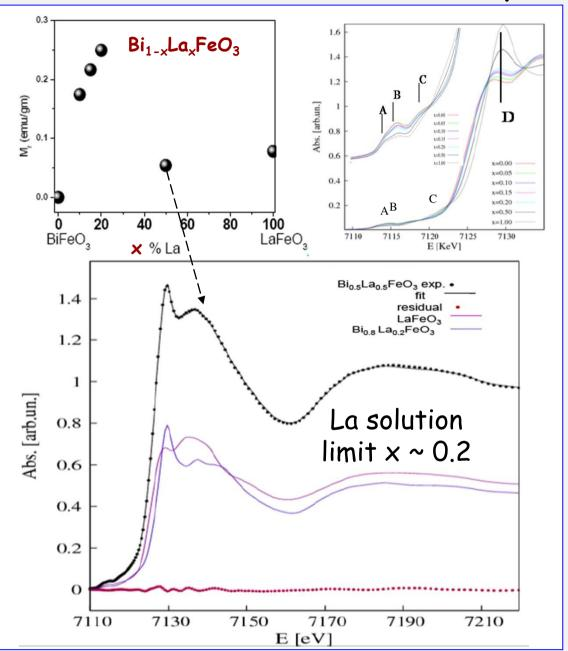
Analysis of mixtures: Linear Combination Analysis

Magnetic properties of La doped Bi_{1-x}La_xFeO₃ improves doping with La till x~0.2 then M suddenly drops down.

Why?

Above $x\sim 0.2 \text{ LaFeO}_3$ phase separate out (solution limit) worsening the overall property of the system

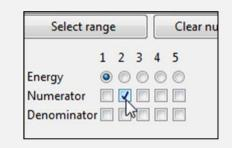




Deepti KOTHARI, Sanjay Upadhya, Carlo Meneghini, Raghavendra Reddy, Guiliana Aquilanti, Ajay Gupta Structural and magnetic study of La doped multiferroic BiFeO3 L-173 Authors : Pap. No.: Title

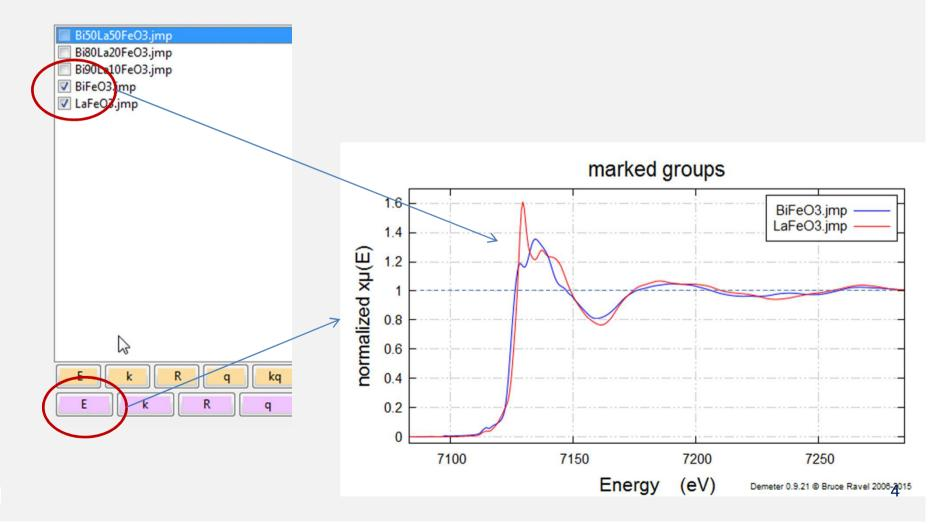
Data on: LCA-BiLaFeO

Nome	
 Bi50La50FeO3.jmp Bi80La20FeO3.jmp Bi90La10FeO3.jmp BiFeO3.jmp LaFeO3.jmp 	$Bi_{0.5}La_{0.5}FeO_3$ $Bi_{0.8}La_{0.2}FeO_3$ $Bi_{0.9}La_{0.1}FeO_3$ $BiFeO_3$ La_0FeO_3

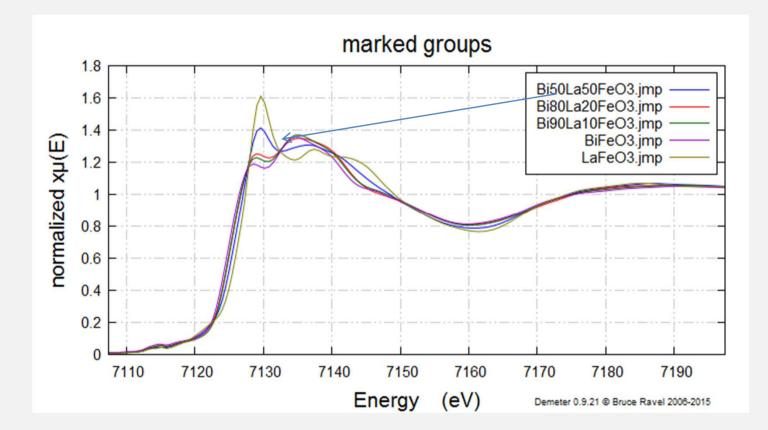


- Start Athena
- load all the files (columns 1,2)

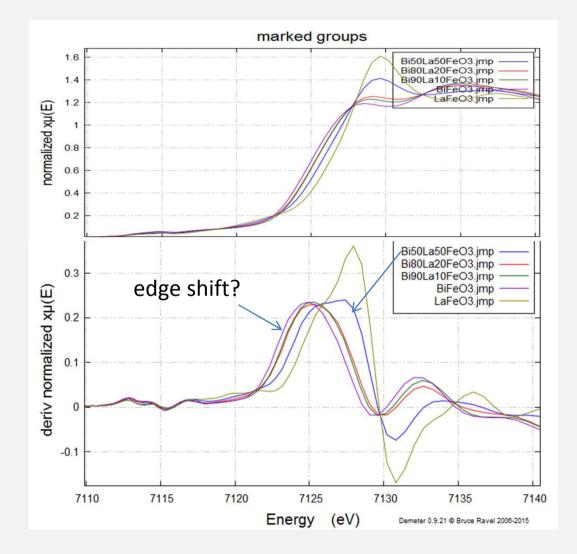
Compare end member Normalized spectra



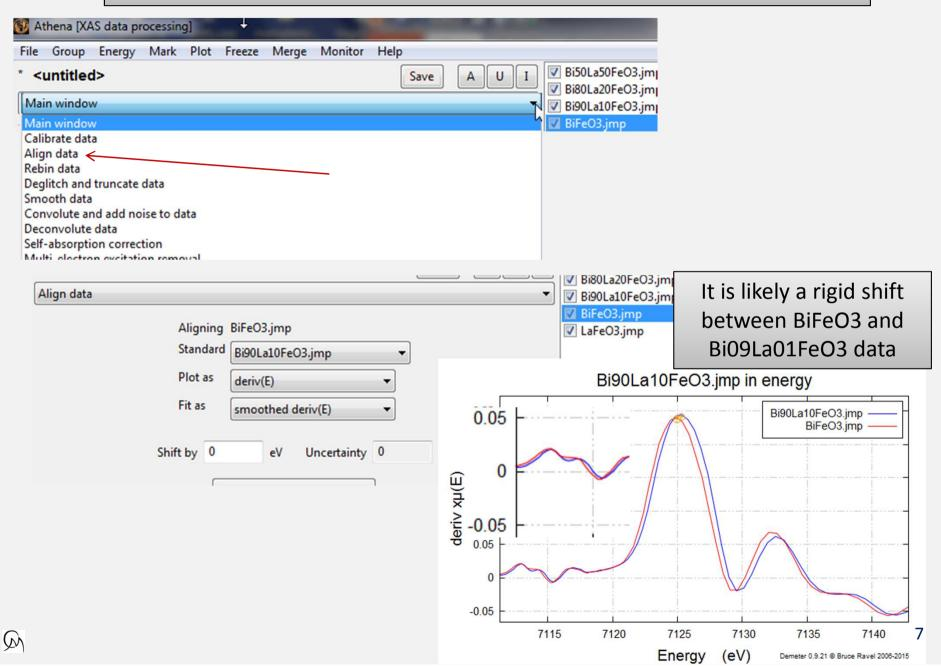
Compare spectra with the end compounds

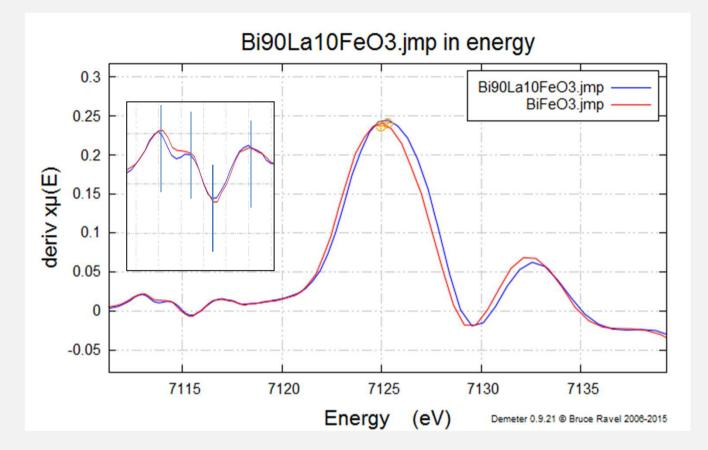


Compare derivatives



Align the data (If you need)





Generally pre-edge region derivative is more stable (transition to localized states)

