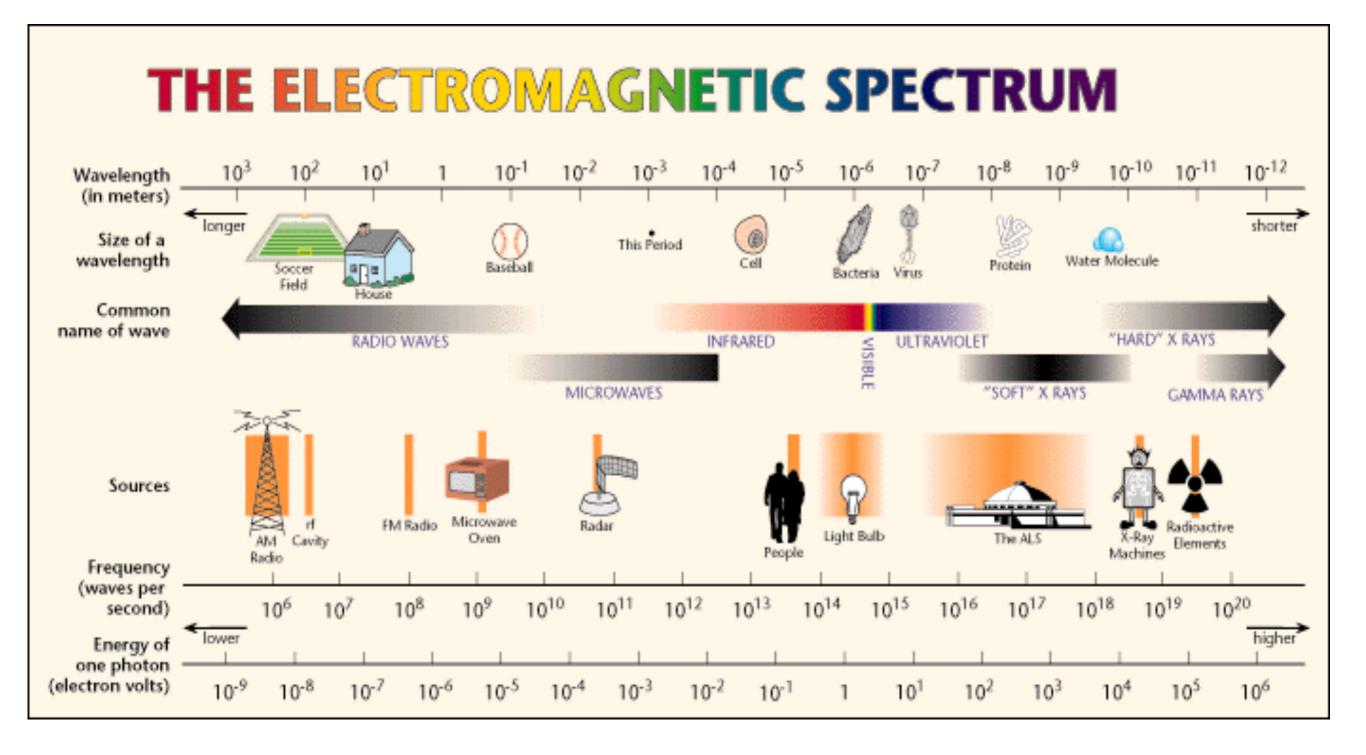


Synchrotron-light for Experimental Sciences and Applications in the Middle East

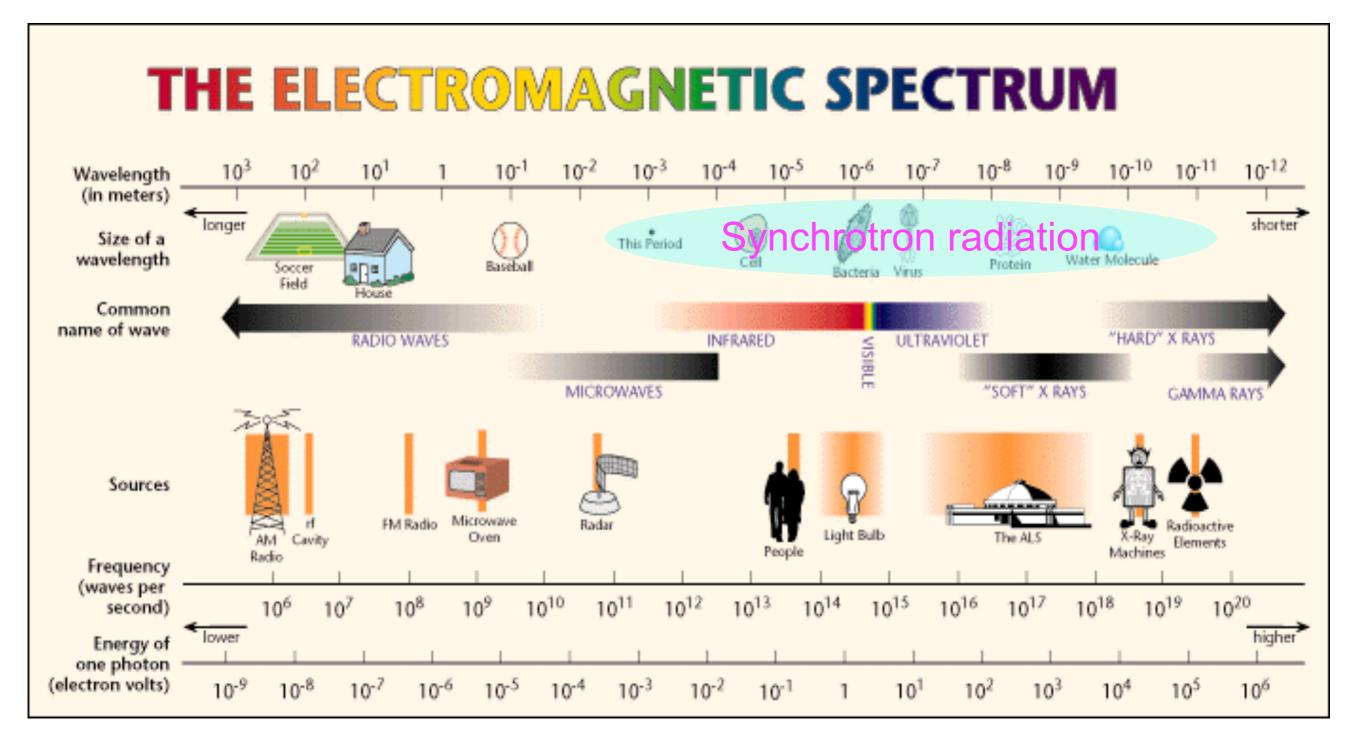
SESAME: Science for peace

Giorgio Paolucci Scientific Director - SESAME

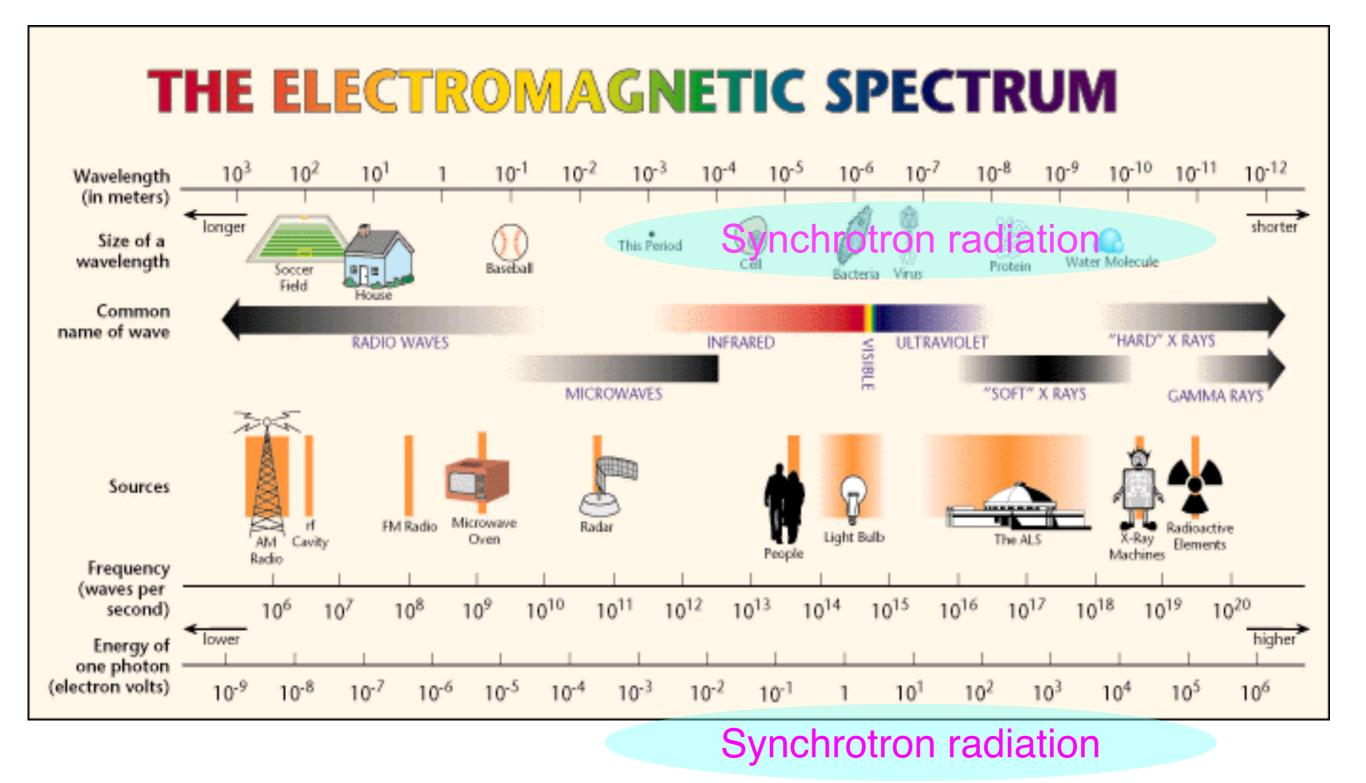




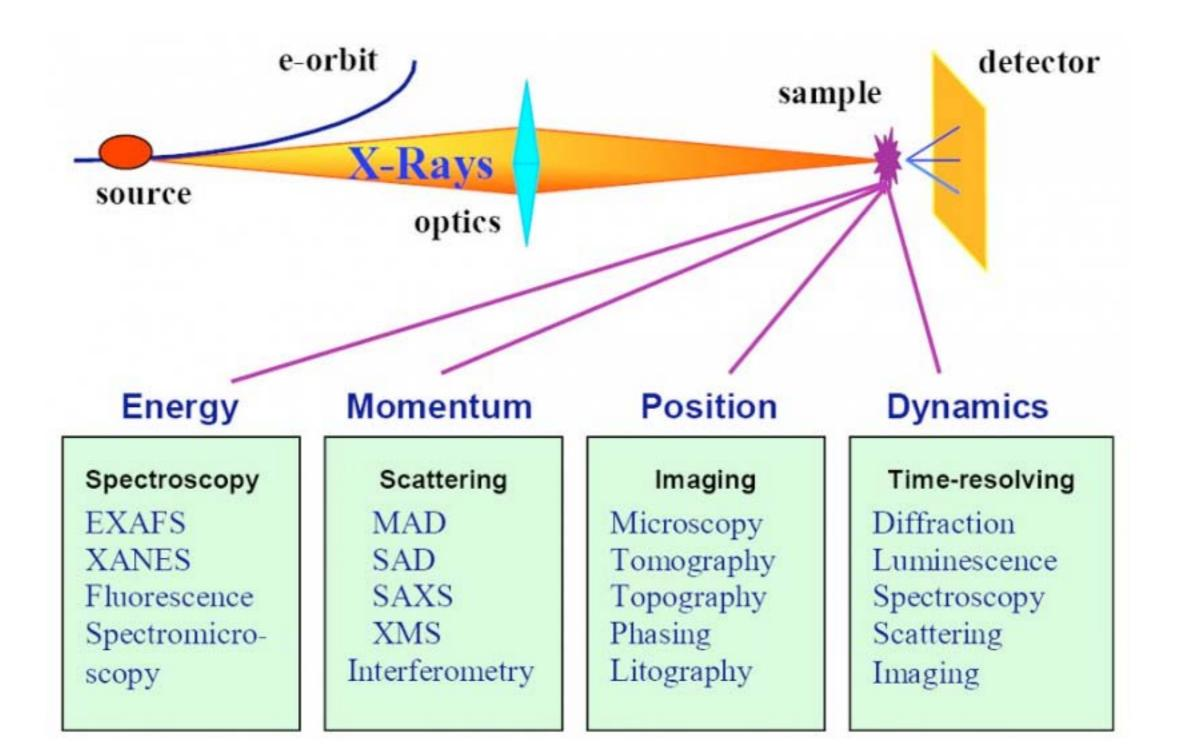








Generic SR experiment





















Scientists from previously enemy countries working together, as well as scientists from the two sides of the iron curtain.



A CERN for the Middle East?







A CERN for the Middle East?



A group of visionary scientists (Fubini, Rabinovici, Voss, to mention some) developed the idea in the 90s



Memorandum of Understanding to establish a Condensed Matter, Environmental and High Energy Physics Collaborative Research in the Middle East

I. Introduction

Under the auspices of Prof. Dr. Venice K. Gouda, Minister of State for Scientific Research of the Arab Republic of Egypt, and as a continuation of the correspondence between representatives of: the National Research Centre (Cairo), the Racah Institute of Physics, Hebrew University of Jerusalem and the Physics Departments of the Universities of Cagliari and Torino, a working visit of Prof. Alberto Devoto (University of Cagliari), Prof. Sergio Fubini (University of Torino), and Prof. Eliezer Rabinovici (Hebrew University, Jerusalem) was held in Cairo on January 7 and 8, 1995. The Egyptian participants in these meetings were:

- Prof. Dr. M.M. El Halwagi, First Under-Secretary, Ministry of State for Scientific Research of the Arab Republic of Egypt
- Prof. Dr. Naiel Barakat, Professor of Experimental Physics, Ain Shams University
- Prof. Dr. Sawsan Abdel Zaher, Head of Physics Division, NRC.
- 4. Prof. Dr. Ahmed Fakhri, Research Professor, Atomic Spectroscopy, NRC
- 5. Prof. Dr. Mohamed Tag Eldin, Head, Theoretical Physics Dept., NRC
- Mr. A.I. El-Ibiary, Legal Advisor for NIOF.

The purpose of the meetings was to outline practical ways for collaboration in the fields of Condensed Matter, Environmental and High Energy Physics within the context of the above-mentioned parties.

It was agreed that:

i) It is of great importance to strengthen the scientific relationships between the above-mentioned parties in the various fields of Condensed Matter, Environmental and High Energy Physics for the benefit of common human knowledge.

ii) The parties recognize that important scientific achievements in Condensed Matter, Environmental and High Energy Physics can only be achieved through meaningful and sincere collaboration between experts, independently of their nationalities.

iii) Training of young scientists and researchers is of major importance and all the involved Institutions have the responsibility of contributing to their training in Condensed Matter, Environmental and High Energy Physics.

For these reasons the above-mentioned Institutions will take the initiative in developing a fruitful collaboration both in research and training.

IV. Finance

In order to develop a long-term collaboration, the parties agree to prepare joint research projects to be submitted in the near future to International funding agencies and World Organizations.

The parties agree not to delay the actual collaborative activities until the approval of the above-mentioned research projects and agree to start the collaborative work with the available funds.

To this end:

a) Travel expenses, accommodation and per diem of Egyptian and Israeli scientists invited to courses and scientific activities in the Italian Institutions will be taken care of by the Italian Institutions.

b) The Egyptian side will provide accommodation for Israeli and Italian Scientists invited to stay at Egyptian Institutions, within the scope of joint reserach collaboration (this does not include the International meeting mentioned under item III(c), for which special funding arrangements will be sought).

c) Travel expenses, accommodation and per diem of Egyptian and Italian scientists and students invited to courses and scientific activities at the Racah Institute will be taken care of by the Israeli Institute.

In summary, the above-mentioned Institutions consider this agreement as a sound base for collaboration in both research and training.

Signed in Cairo on January 8, 1995, in three originals in English.

Prof. Dr. Mohamed Mokhtar El Halwagi M-M. El Halway First Under-Secretary of State Ministry of Scientific Research of the Arab Republic of Egypt Cairo, Egypt

Prof. Sergio Fubini

Representative of the Scientific Committee for the Middle East Workshop Torino, Italy

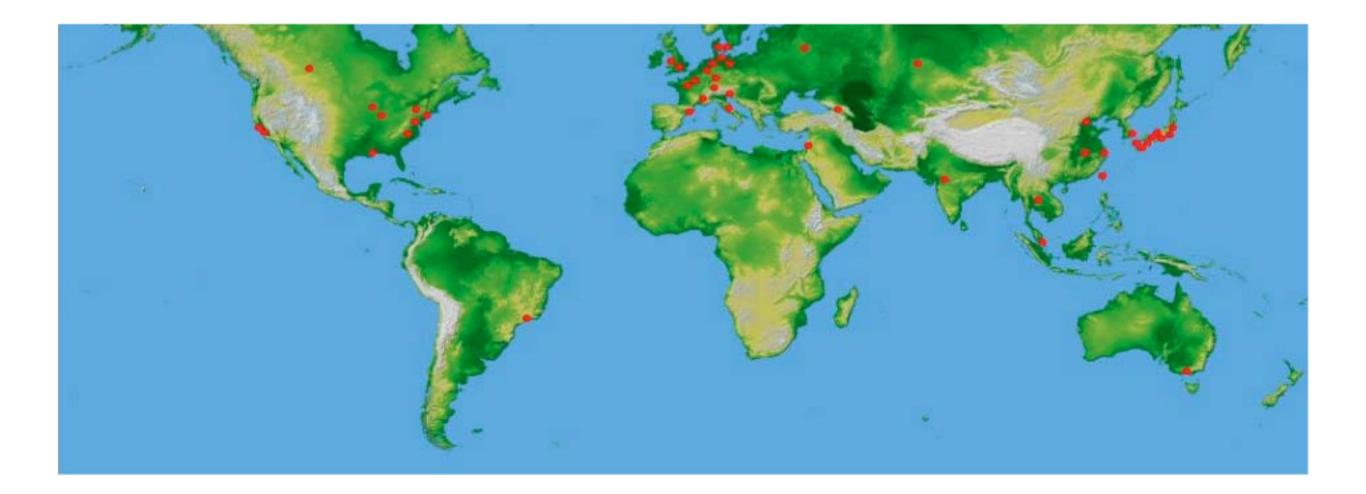
6

Eliezer Ratinovici .

Chairman Racah Institute of Physics Jerusalem, Israel

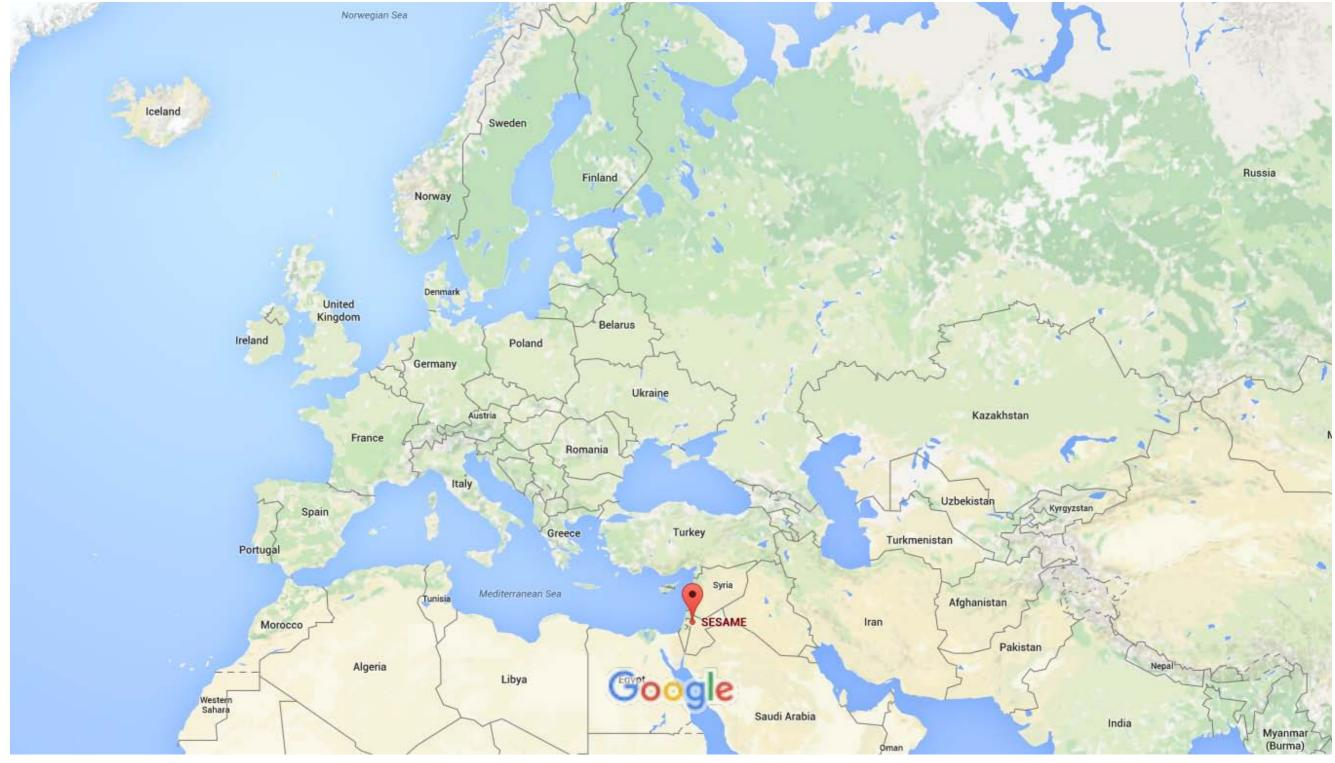


Distribution of SR sources





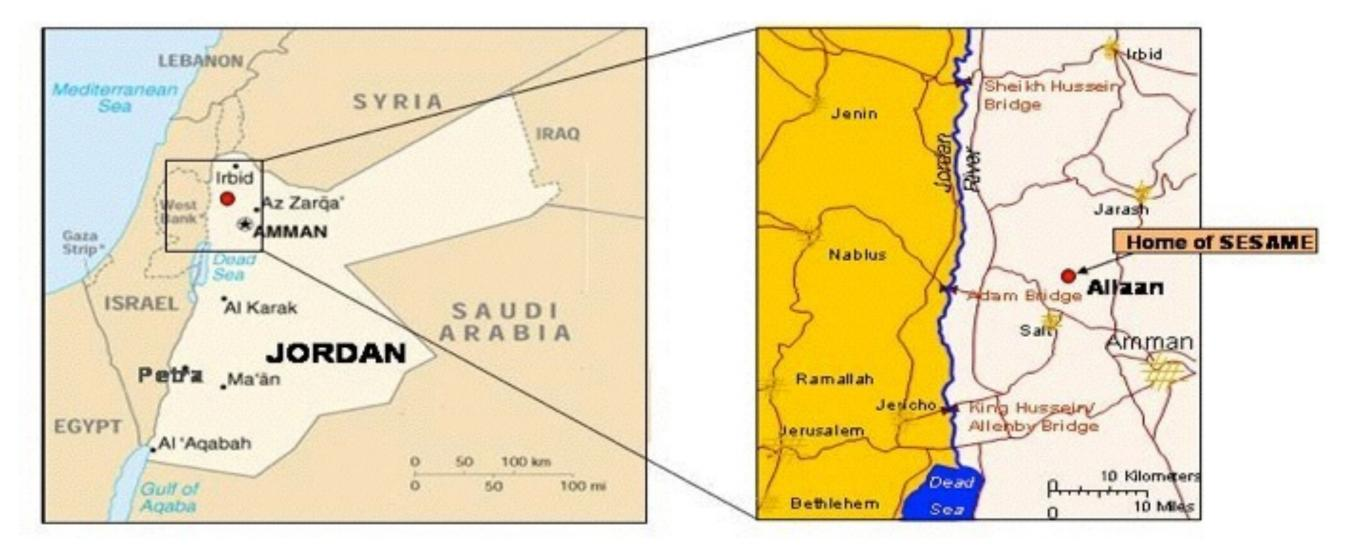
SESAME is in Jordan



Map data ©2015 Google, INEGI 500 km L



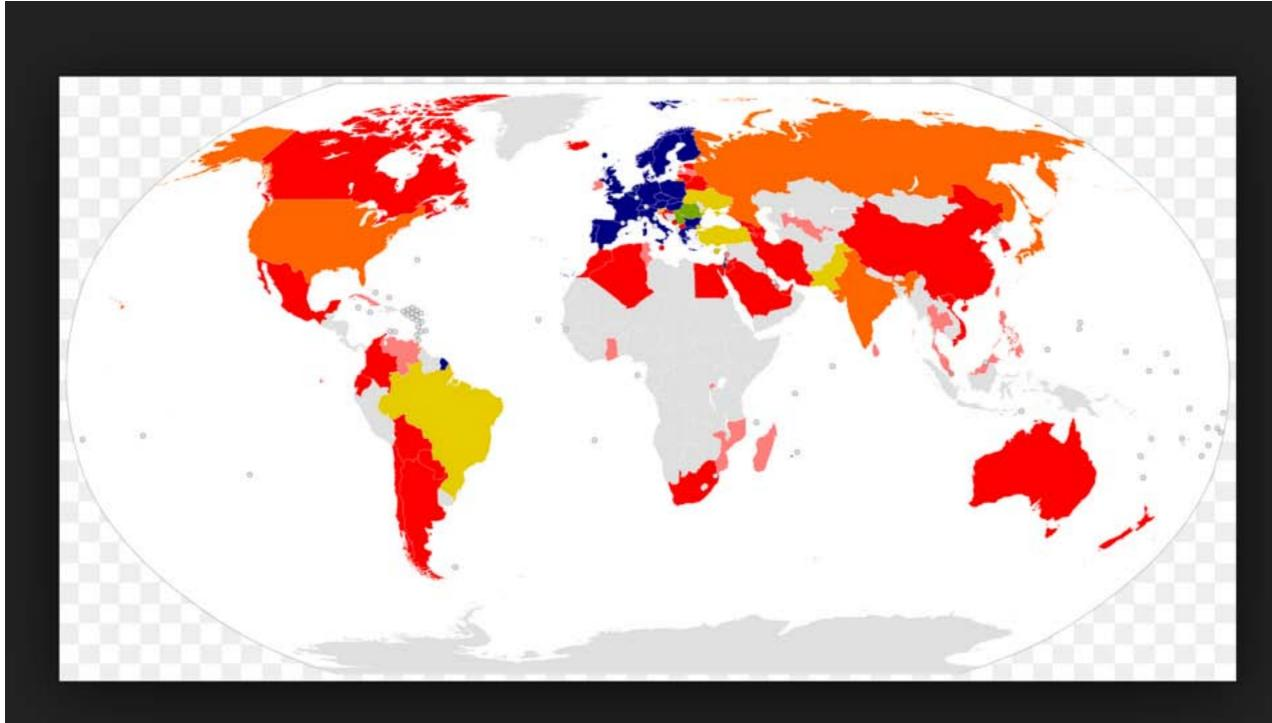
Location of SESAME



SESAME location in Allan, Jordan



CERN: members, associates, preaccession...





SESAME Members & Observers



Members: Cyprus, Egypt, Iran, Israel, Jordan, Pakistan, Palestinian Authority, Turkey. Observers:

Brazil, Canada, China (People's Republic of), the European Union, France, Germany, Greece, Italy, Japan, Kuwait, Portugal, Russian Federation, Spain, Sweden, Switzerland, the United Kingdom, the United States of America.



SESAME Members & Observers



Members: Cyprus, Egypt, Iran, Israel, Jordan, Pakistan, Palestinian Authority, Turkey. Observers:

Brazil, Canada, China (People's Republic of), the European Union, France, Germany, Greece, Italy, Japan, Kuwait, Portugal, Russian Federation, Spain, Sweden, Switzerland, the United Kingdom, the United States of America.

Objectives:

- •Foster excellence in science and technology in the Middle East.
- •Reverse brain drain in the region.
- •Enhance regional science and technology infrastructure.

•Contribute to improved understanding among peoples of diverse backgrounds through peaceful scientific cooperation.



The Laboratory





SESAME is a third Generation Synchrotron Light Source

Original idea: rebuild an old German light-source (BESSY 1) in Jordan. The SESAME Members (most with very limited science budgets) joined with no obligation to provide capital funding. This idea was (correctly) abandoned (although refurbished parts of BESSY 1 will be used). Now building a new, competitive 3rd generation light-source which will attract the best scientists from across the region



Energy; 2.5 GeV

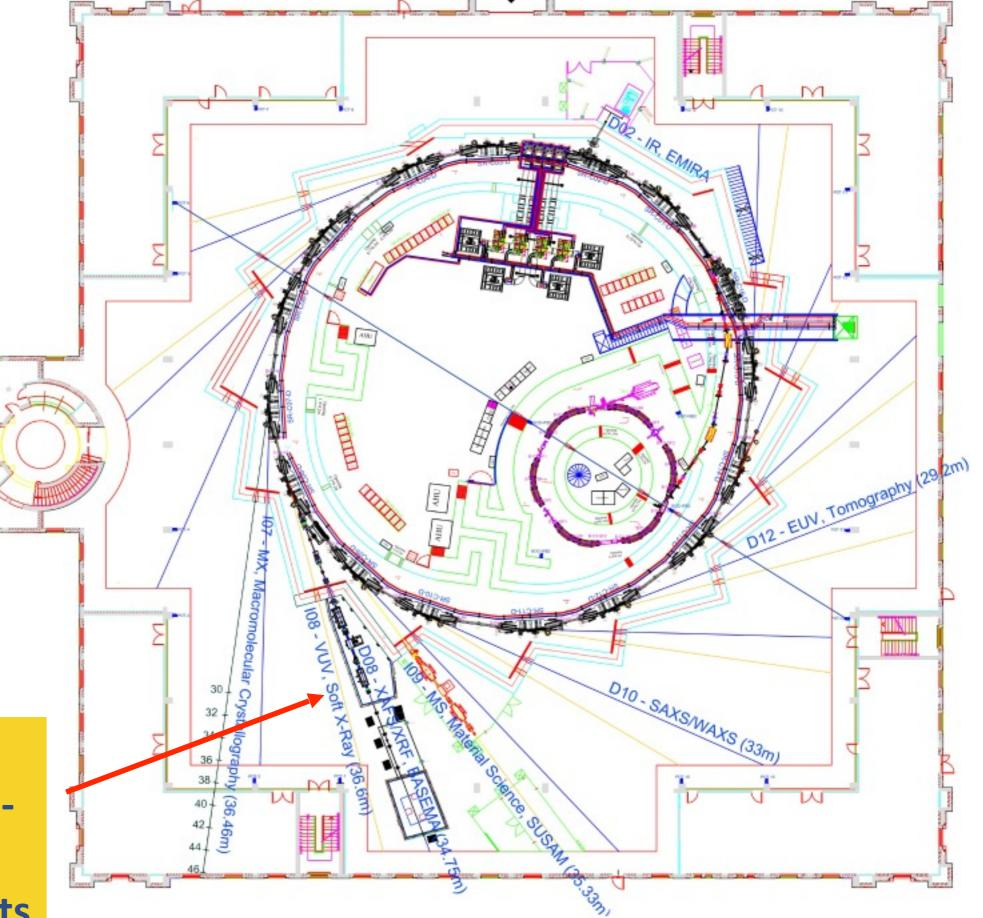
Circumference; **133m**

12 Insertion Devices

13 Bending Magnet beamlines

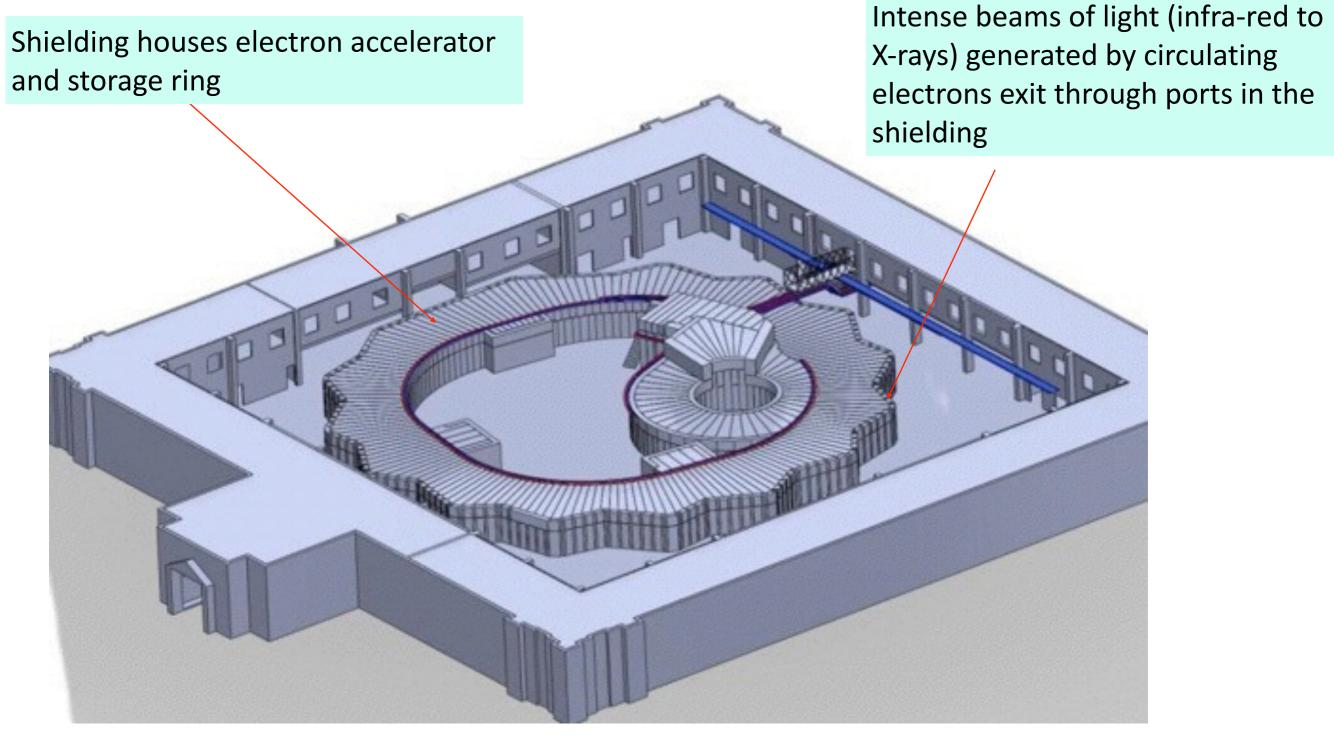
Space for future full energy injector in main ring tunnel

Beamlines focus intense light (infrared to X-rays) on experimental targets





Inside the SESAME Experimental Hall Schematic





Shielding Completed, May 2011






Beam in the Transfer Line 1 – (2012)





The Booster (based on BESSY1)

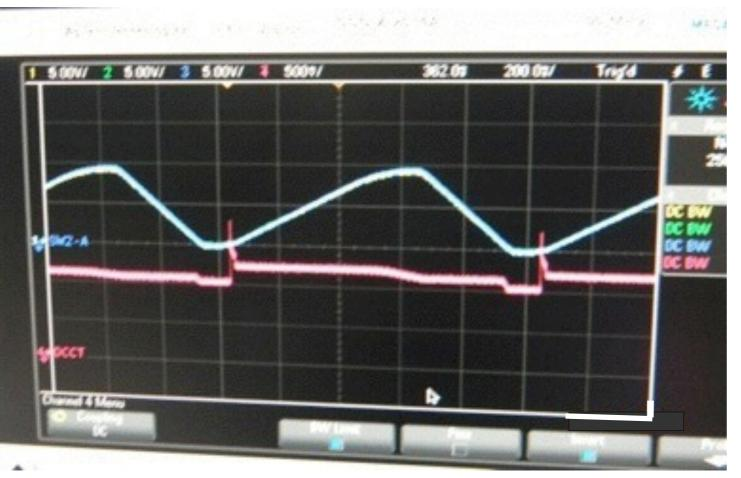




800 MeV Booster Beam Achieved on September 3, 2014



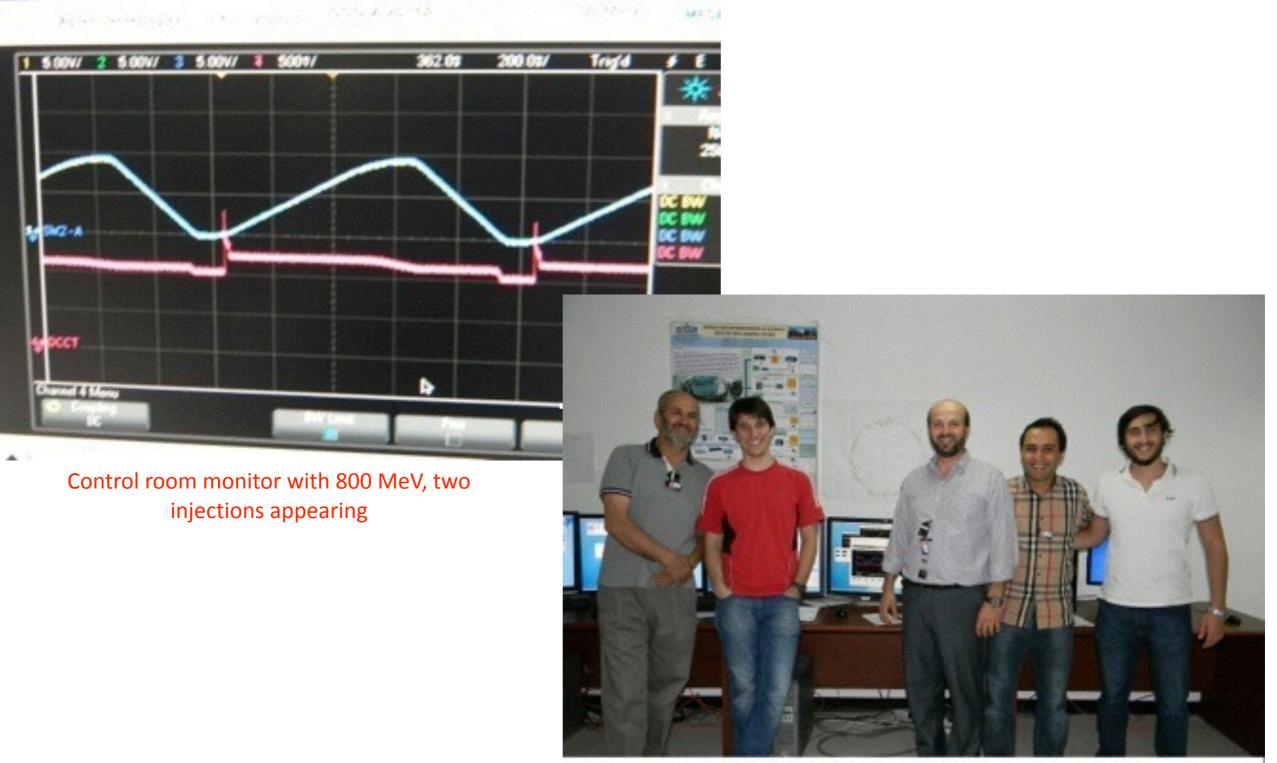
800 MeV Booster Beam Achieved on September 3, 2014



Control room monitor with 800 MeV, two injections appearing



800 MeV Booster Beam Achieved on September 3, 2014



SESAME staff in the control room at the moment of achieving 800 MeV



The Roof accident (Dec. 2013)



Construction of the New Roof (Oct. 2014)




SESAME

Construction of the New Roof (Oct. 2014)



(Booster commissioned in THIS environment!)







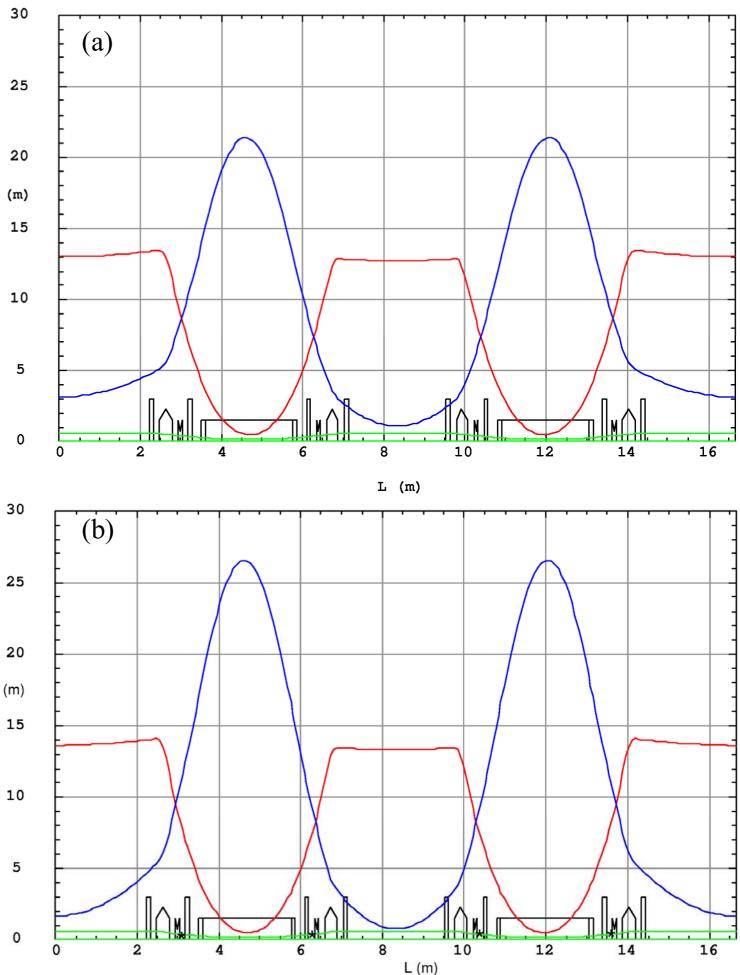
New Roof





DBA Optics

a) Optics 1 and b) Optics 2 for the SESAME Storage Ring. The horizontal beta function β_x (red), $_{30}$ the vertical one β_z (blue) and the dispersion function D_x (green) are 25 shown.





DBA Optics

Parameter	Unit	Optics 1	Optics 2
Energy	GeV	2.5	
Circumference	m	133.2	
Betatron tunes Q_x / Q_z		7.23 / 5.19	7.23 / 6.19
Number of super-periods		8	
Bending Dipole field	Т	1.45545	
Field index n , gradient (T/m)		11, -2.794	
Natural Chromaticities H / V		-13.63 / -15.06	-15.15 / -20.56
Momentum compaction		0.008331	0.00828
Energy loss / turn	keV	590.2	
Damping times $\tau_E / \tau_x / \tau_z$	msec	2.74/ 2.31/ 3.76	2.74/ 2.32/ 3.76
RMS energy spread σ_E	%	0.1074	0.1073
Natural emittances ϵ_x / ϵ_z	nm.rad	25.6400 / 0.2564	25.74 / 0.2574
Betatron coupling	%	1	




Storage Ring Magnets


Storage ring magnets constructed through the CESSAMag project in the frame of SESAME-CERN/EU collaboration.

- Dipole (constructed by TESLA, UK) prototype magnetically characterised at ALBA.
- Quadrupole assembled by Elytt-Spain, coils by STS-Turkey). First batch measured at CERN in March 2015.

 Sextupoles by CNE-Cyprus & HMC-3-Pakistan, coils by SEF-France). First batch was measured at CERN in March 2015.










Installation



Feb. 2016: First girder, magnets, vacuum chamber installed by CERN and SESAME teams




Storage Ring RF Cavities



Agreement signed with INFN and Elettra in May 2014 (Financial support from the Italian Ministry of Education, University and Research). Built by Elettra.



4 "Elettra type" RF Cavities are installed

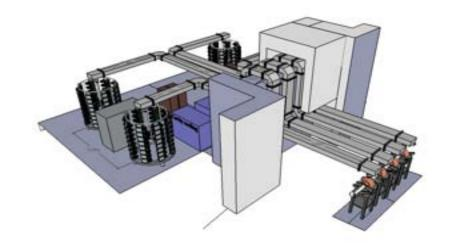


First OPEN SESAME supported visit by Cristina Pasotti (Elettra) for the RF cavity tuning in July 2017

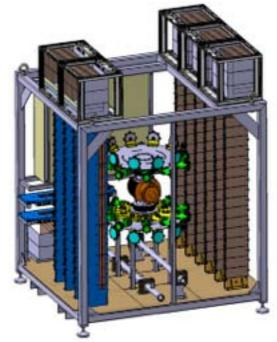


Storage Ring Status: RF System

- The 500MHz RF system is composed of 4 RF plants. Each plant includes:
- ▶ 120kW Elettra cavity (detuned up to ±2MHz).
- ▶80kW solid state amplifier (the 1st built by SOLEIL, the 3 others by Sigmaphi-SE).
- WR1800 waveguide (in kind contribution from DESY)
- Digital LLRF



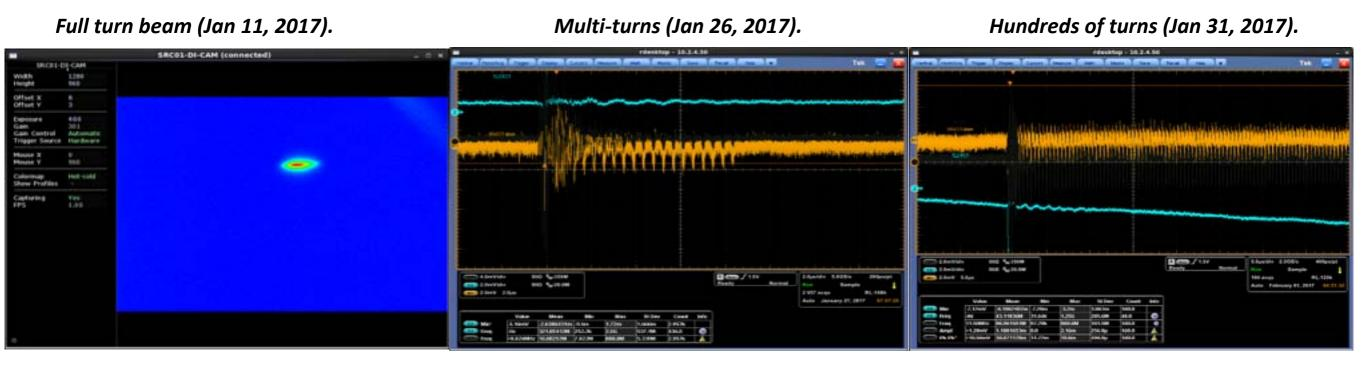




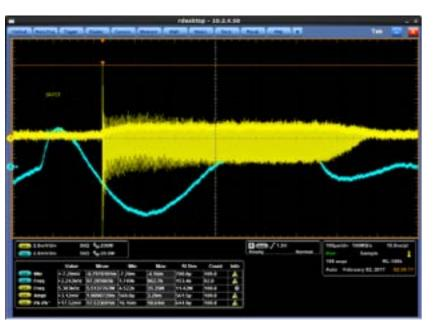
Courtesy of SOLEIL



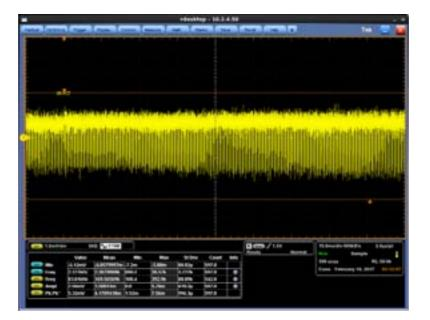
Storage Ring Commissioning



Thousands turns (Jan 31 - Feb. 6)




Stored beam with RF (Feb. 9, 2017).

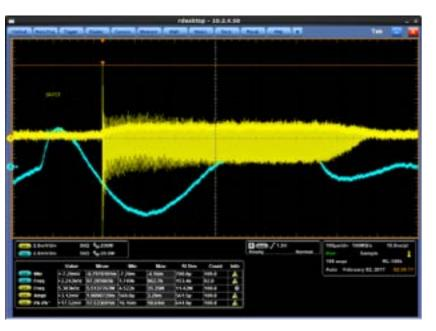




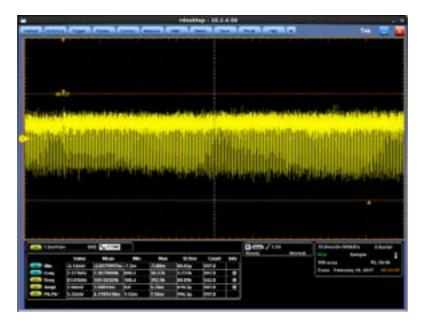
Storage Ring Commissioning



Thousands turns (Jan 31 - Feb. 6)



Stored beam with RF (Feb. 9, 2017).



Presently: E=2.5 GeV i=60 mA τ≈ 5 hrs



May 16, 2017: Opening

AE 從sesame 從 SESAME 從SESAME AE 從sesame 從 SESAME 從SESAME AE RESERANE TESAME TESAME SESAME ESAME TESES TESAM TESESAME SAME ME ASSESSAME SESAME AME ASS ASSAME NE WESE 2 06 XLs THE WESE SESAME 16 SET



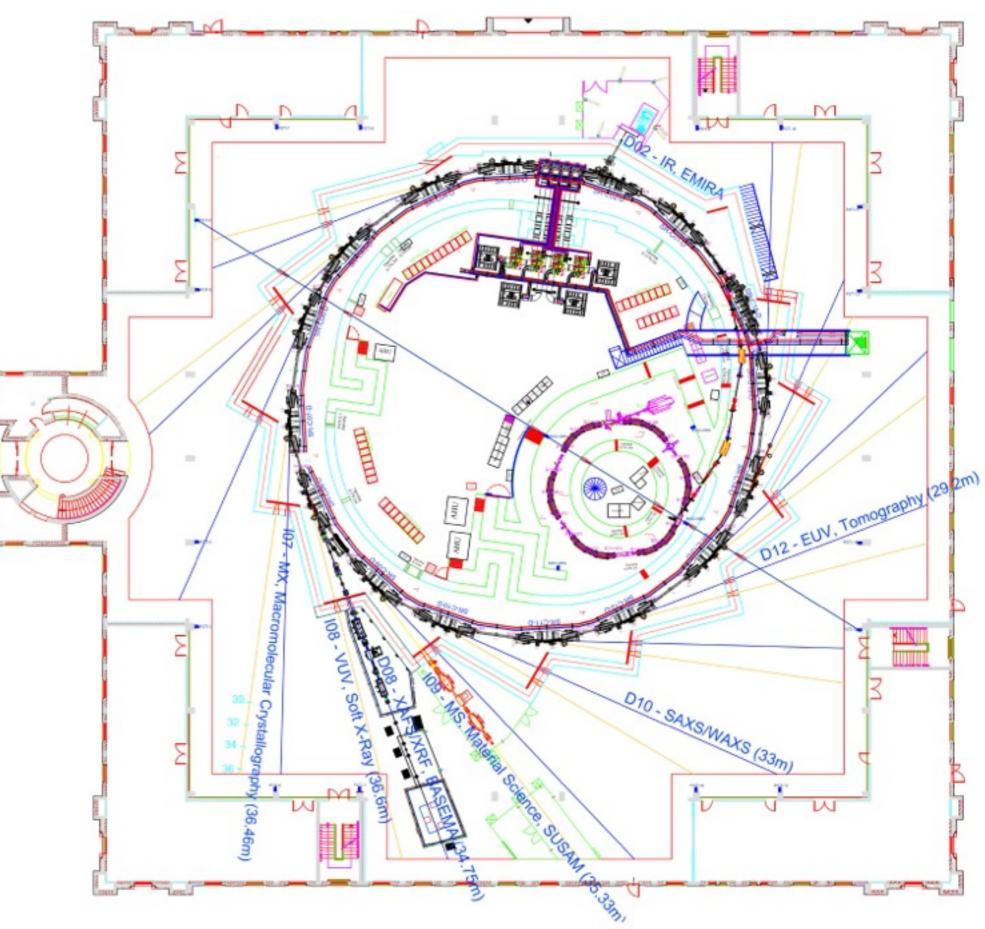
Energy; 2.5 GeV

Circumference; **133m**

12 Insertion Devices

13 Bending Magnet beamlines

Space for future full energy injector in main ring tunnel





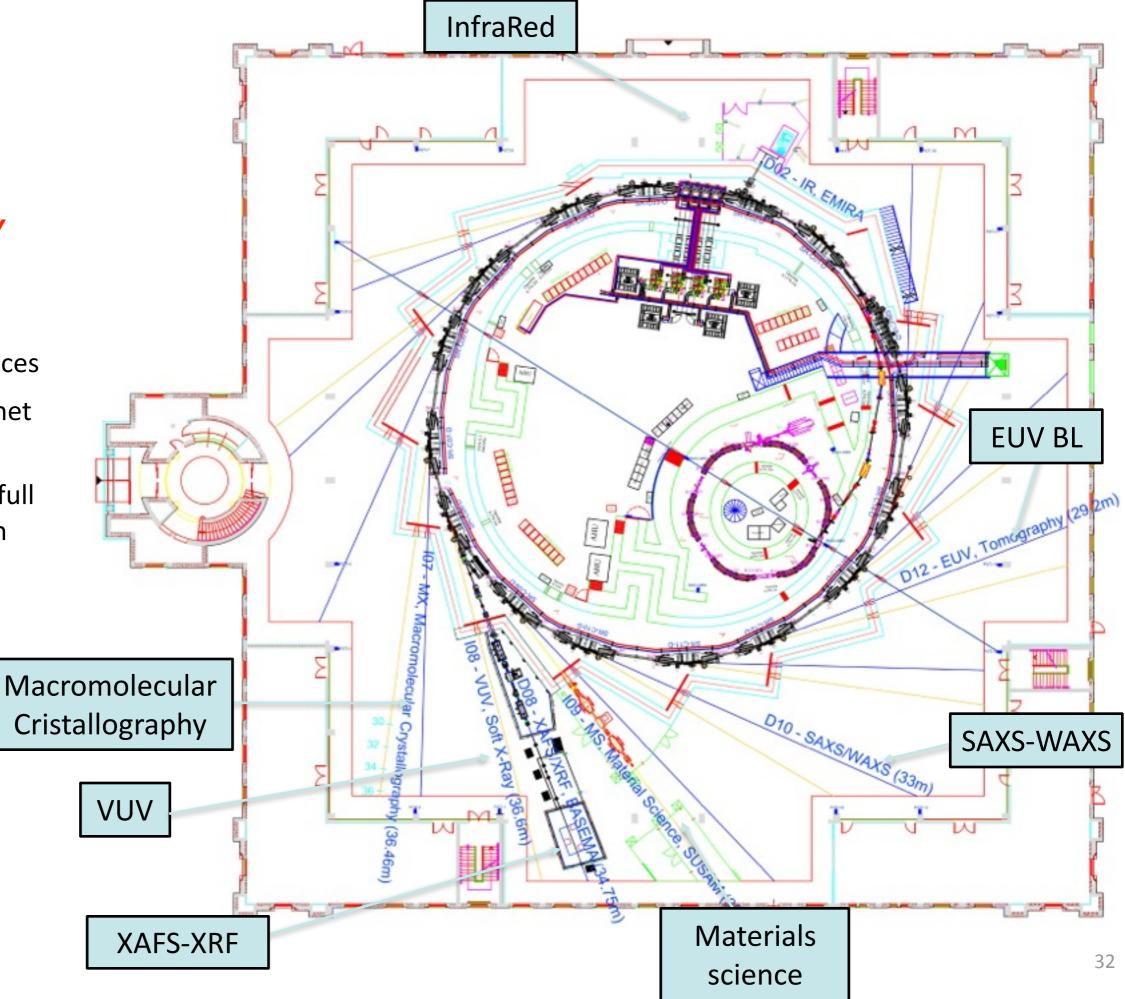
Energy; 2.5 GeV

Circumference; **133m**

12 Insertion Devices

13 Bending Magnet beamlines

Space for future full energy injector in main ring tunnel





"Day-One" Beamlines

No	Beamline	Energy Range	Source Type	Comments
1	XAFS/XRF	4.5-30 keV	Bending Magnet	 Helmholtz-Zentrum Dresden- Rossendorf/ESRF New focussing optics New Hutch Novel Detector
2	IR (Infrared Spectromicroscopy)	0.001-3 eV	0	 New beamline Mod to storage vacuum chamber
3	MS (Materials Science)	5-25 keV		 SLS XO4SA New Hutch Donated Dectris Detector
4	Macromolecular Crystallography (MX)	~4-~13 keV	IVU	 New Beamline Partial support by the Jordanian Scientific Research Support Fund

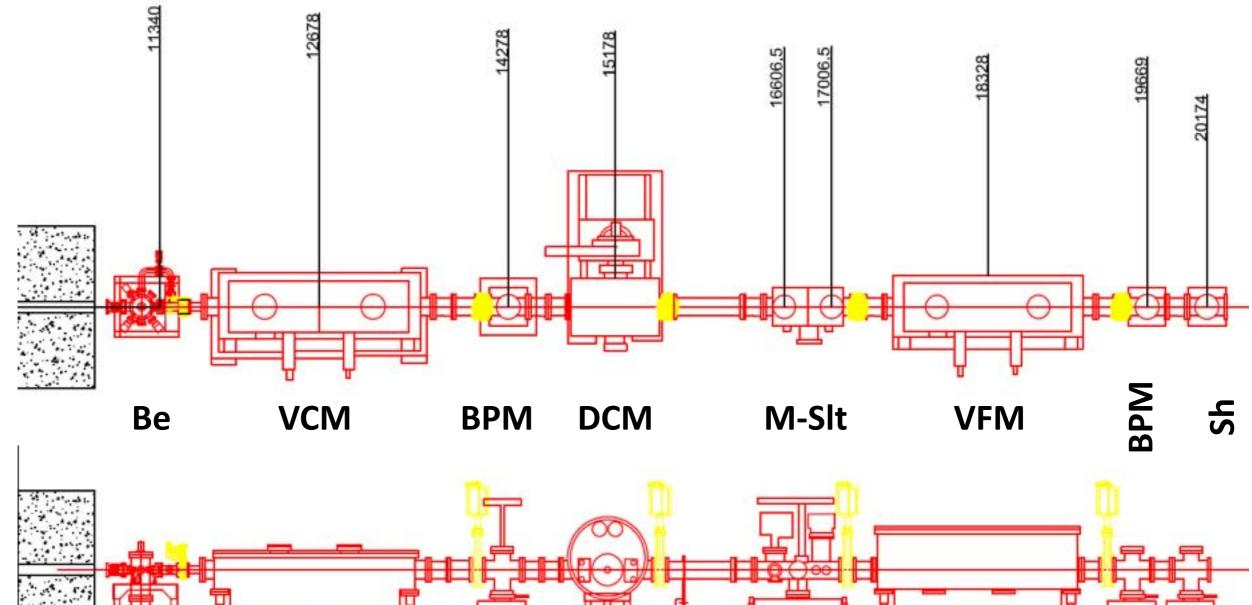


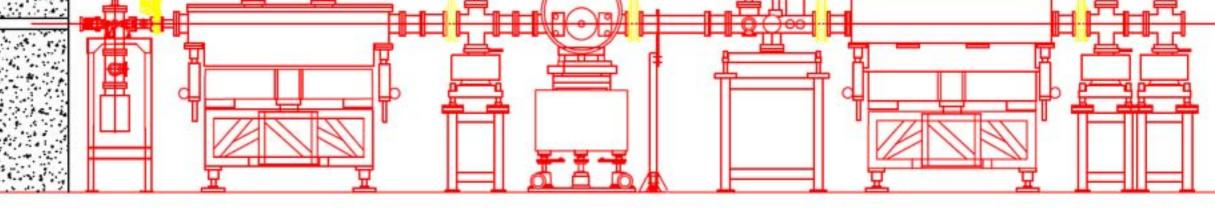
XRF/XAFS Beamline

BL scientist in charge: Messaoud Harfouche



Beamline Layout







Safety Hutches Installed in April 2016





Optical Components Installed during Hutch Installation





Optical Components Installed during Hutch Installation





Optical Components Inside the Hutch





SESAME

Monochromator movement tested, with controller developed at SESAME





Optical components aligned with support by SOLEIL team (IAEA supported)





Collimating mirror





XAFS/XRF Beamline

XAFS Fluorescence detector

Agreement with INFN to use part of the Italian contribution* for an innovative Si-drift detector.

It is expected that the new detector will have a sensitivity at least 50 times higher than existing technology as well as an unprecedented dynamic range

*1M€ in 2013, 850k€ in 2014, 500 k€ in 2015 1.25 M€ committed for the RF cavities.



XAFS/XRF Beamline

XAFS Fluorescence detector

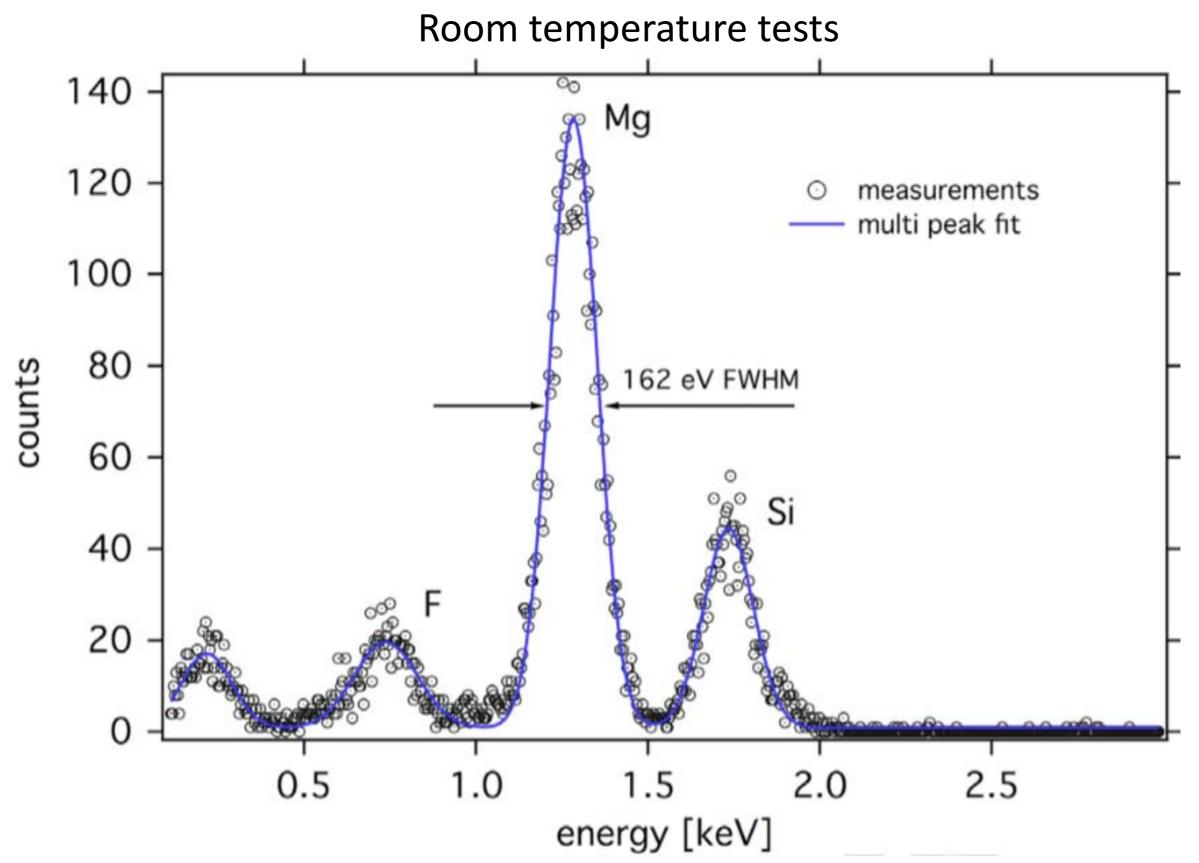


The 8 channel SDDA anode (top) and entrance window (bottom) sides. The SESAME detector will include 8 of these modules (64 cells). Each cell (9 mm²) can handle 50 kc/s \rightarrow 3.2 Mc/s total, with an active area of 576 mm²



XAFS/XRF Beamline

XAFS Fluorescence detector



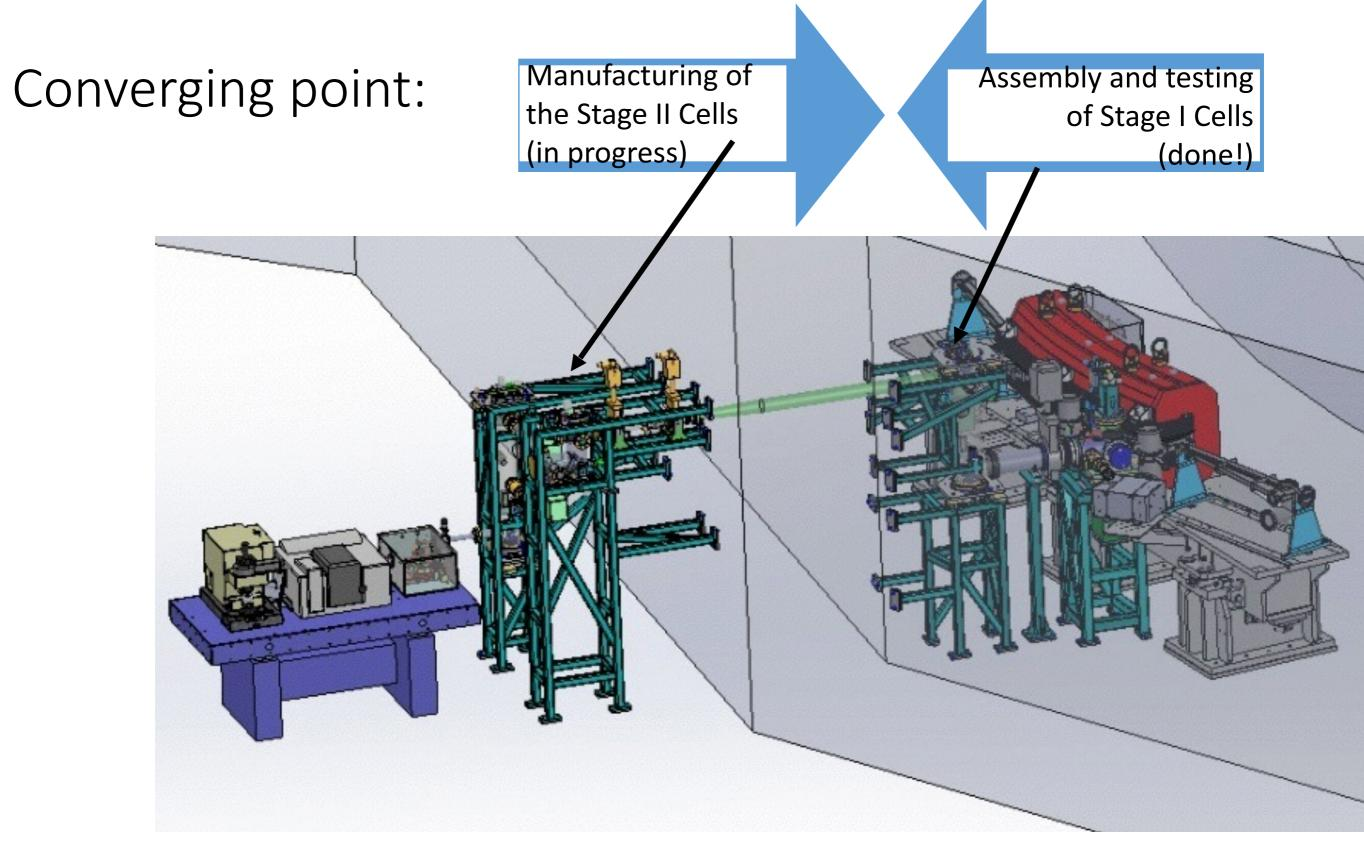


IR Beamline

BL scientist in charge: Gihan Kamel




December 2016





JUNE 2017:


Beginning beamline Installation





August 2017:

First mirror chamber installed





September 2017:

Optical elements up to the shielding wall installed.





The existing (and operational!) IR microscope





First published papers from the 2013 call for proposals

Materials and Design 89 (2016) 568-572



Optical and μ -FTIR mapping: A new approach for structural evaluation of V_2O_5 -lithium fluoroborate glasses



A.M. Abdelghany **, H.A. ElBatal ^b

² Spectroscopy Department, Physics Division, National Research Center, Dokki, 12313 Cairo, Egypt.
^b Glass Department, National Research Center, Dokki, 12371 Cairo, Egypt.



View Article Online

View Journal

Analyst

PAPER



Cite this: DOI: 10.1039/c5an02378e

Study of the biochemical effects induced by X-ray irradiations in combination with gadolinium nanoparticles in F98 glioma cells: first FTIR studies at the Emira laboratory of the SESAME synchrotron

Ibraheem Yousef,^{a,b} Olivier Seksek,^c Silvia Gil,^d Yolanda Prezado,^c Josep Sulé-Suso^e and Immaculada Martínez-Rovira*^c

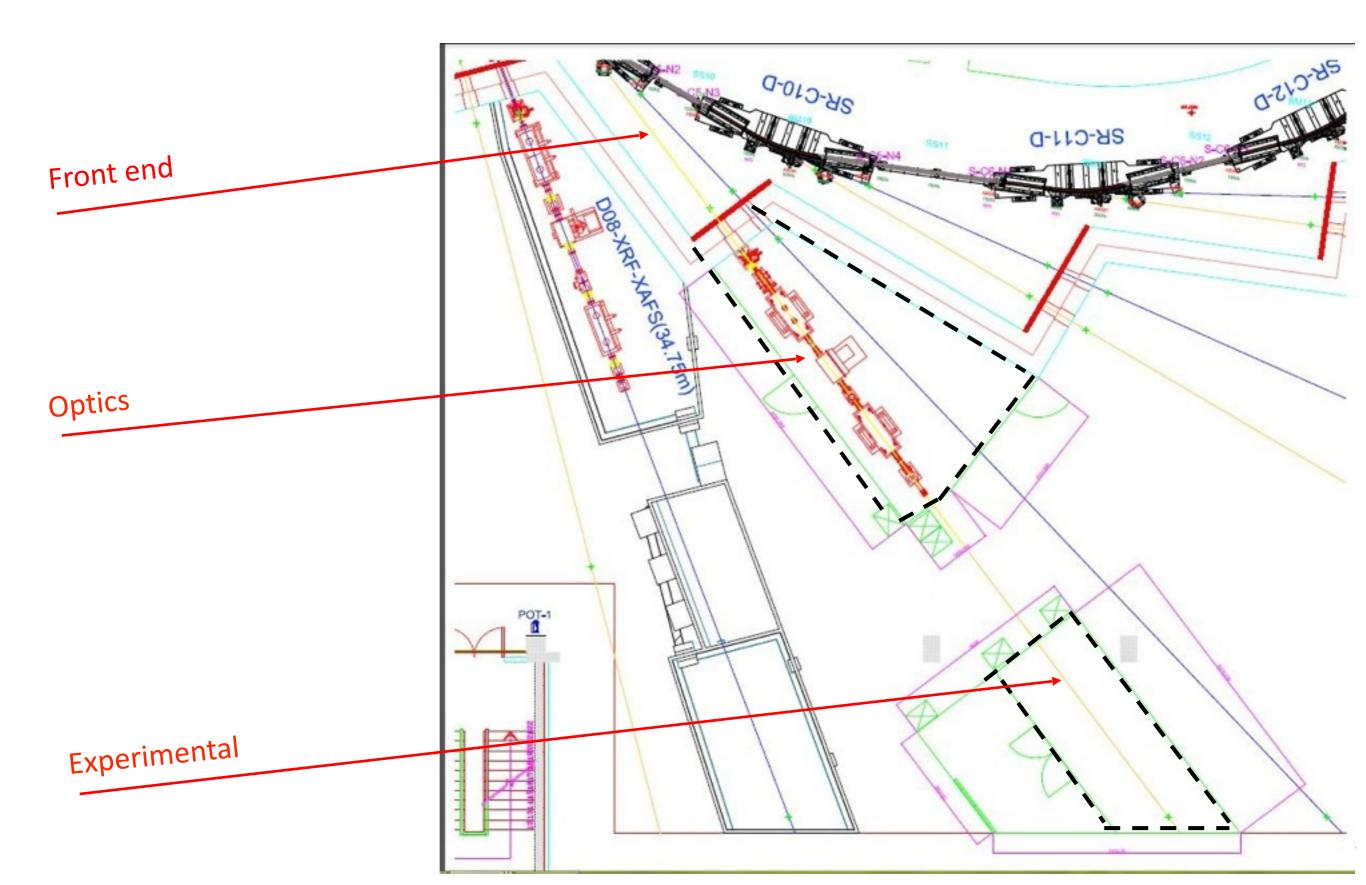


Materials Science Beamline

BL scientist in charge: Mahmoud Abdellatief




Materials Science Beamline Layout





Materials Science Beamline MS wiggler inside the storage ring





Materials Science Beamline

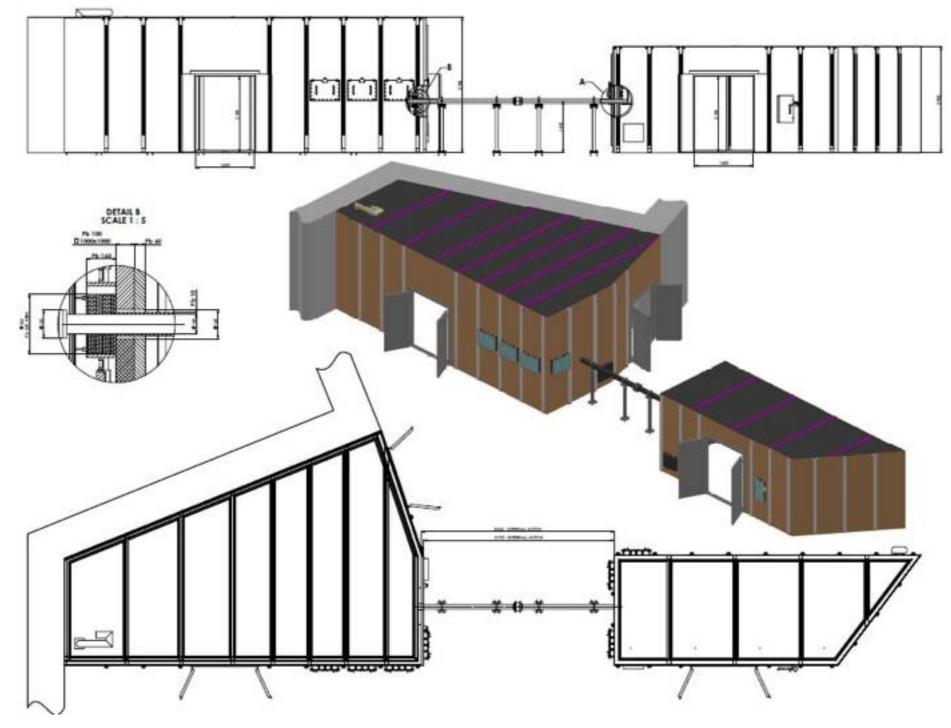
MS wiggler inside the storage ring

EFF		
Overall W61 length (m)	2	2 Martine 1
Wiggler gap (mm)	12	
Period length (mm)	60.5	
Number of periods	33	
Magnetic material	NdFe:B	60
Pole material	CoFe	
Maximum field (T)	1.4	I TA
Deviation parameter K	7.8	
Critical energy (keV)	5.8	
Total power @ 400mA (KW)	6.01	



Materials Science Beamline

Pb Hutches: under construction, installation in November, 2017





Materials Science Beamline Experimental Station

- Donation of a Dectris 300k detector (to be used for time/ temperature dependent studies)
- BL scientist in contact with various European groups to get advise on technical solution

Beamline to be ready in spring 2018



Macromolecular Crystallography

The joint SESAME-Jordan University proposal submitted to the Jordanian Scientific Research Support Fund was approved with a financial support of 1.5 MJOD (~2.1 M\$) in three years. The first allocation of 500 kJOD is available and used for the source (in vacuum undulator).

The IVU technical specs are in the final revision stage and were developed by Hossein Khosroabadi (SESAME) in close collaboration with Hamed Tarawneh (MAX IV)



Macromolecular Crystallography

The joint SESAME-Jordan University proposal submitted to the Jordanian Scientific Research Support Fund was approved with a financial support of 1.5 MJOD (~2.1 M\$) in three years. The first allocation of 500 kJOD is available and used for the source (in vacuum undulator).

The IVU technical specs are in the final revision stage and were developed by Hossein Khosroabadi (SESAME) in close collaboration with Hamed Tarawneh (MAX IV)



The joint SES. Jordanian Scien financial suppor allocation of 50(undulator).

Ma

Y-17 0000 1.

The IVU techn developed by F with Hamed Tara

1844 / 8981 التاريخ ٢٦ / ربيع معالى وزير التعليم العالي والبحث العلم__ي/ 1.117.17.9 رئيس مجلس إدارة صندوق دعم البحث العلمي أشير إلى كتابكم رقم ص٢٣٨٨/٤ تاريـ

استعرض مجلس الوزراء كتاب معاليكم المشار إليه أعلاه وبناء على تنسيب مجلس إدارة صندوق دعم البحت العلمي بقراره رقم (٢٠١٥/٣٦٧) تاريخ ٢٠١٥/١٠/٢٨، قرر مجلس الوزراء في جلسته المنعقدة بتاريخ ٢٠١٦/١/٦ - بالاستناد لأحكام المادة (١٨/أ) من تعليمات دعم البحث العلمي رقم (١) لسنة ٢٠١٢ - الموافقة على أعتبار المشروع البحثي "الصح والصيدلانيات في الأردن: تطبيق في مختبر للتركيبات البيولوجية" مشروعاً وطنياً، وتقديم دعم مالي له لمدة ثلاث سنوات بمبلغ إجمالي مقداره (١٥٠٠٠٠) مليون وخمسمانة ألف دينار من صندوق دعم البحث العلمي، لتَعْطية تكاليفُ التجهيزات الأساسية المتعلقة ببناء خط بحثي (Beam Line) بما في ذلك الأجزاء البصرية (Beam Optics)، على أن يقوم مركز سيسامي (SESAME) بتجهيز الخط البحثي أعلاه في مدة أقصاها ثلاث سنوات.

واقبلوا فائق الاحترام.

س الوزراء المملكة، الأردنية، الهاشمية، وزيرة التطيم العلي والبيت الطمي نسخه/إلى معالي وزير المالي نسخه/إلى عطوفة رئيس ديوان المحاسبة 1. 1 villie 1. نسخه/إلى عطوفة أمين سر مجلس الوزراء قرار رقــــــم (۱۳٤۲۲) 1/01,

صندوق دعم البحث العلمي

٦y

الموافق

.1.10/11/5.

litted to the roved with a ears. The first ce (in vacuum

age and were collaboration



Macromolecular Crystallography: the 18.5 mm IVU

2.5 GeV Ring & 400 mA: $_{\epsilon_v}$ =25.7 nm.rad, Coupling =1% σ_F =0.1%, β_x =13.6m, β_v =1.65m 10¹⁹ Brilliance [Ph/sec 0.1% BW mm² mrad²] IVU λ_U =18.5 mm, K_{eff}=1.59, mag. gap=5.3 mm L_U=2 m 10¹⁸) 10¹⁷ ← 5 keV ← 15 keV 10¹⁶) 10³ 10⁴ E_{photon} [eV]

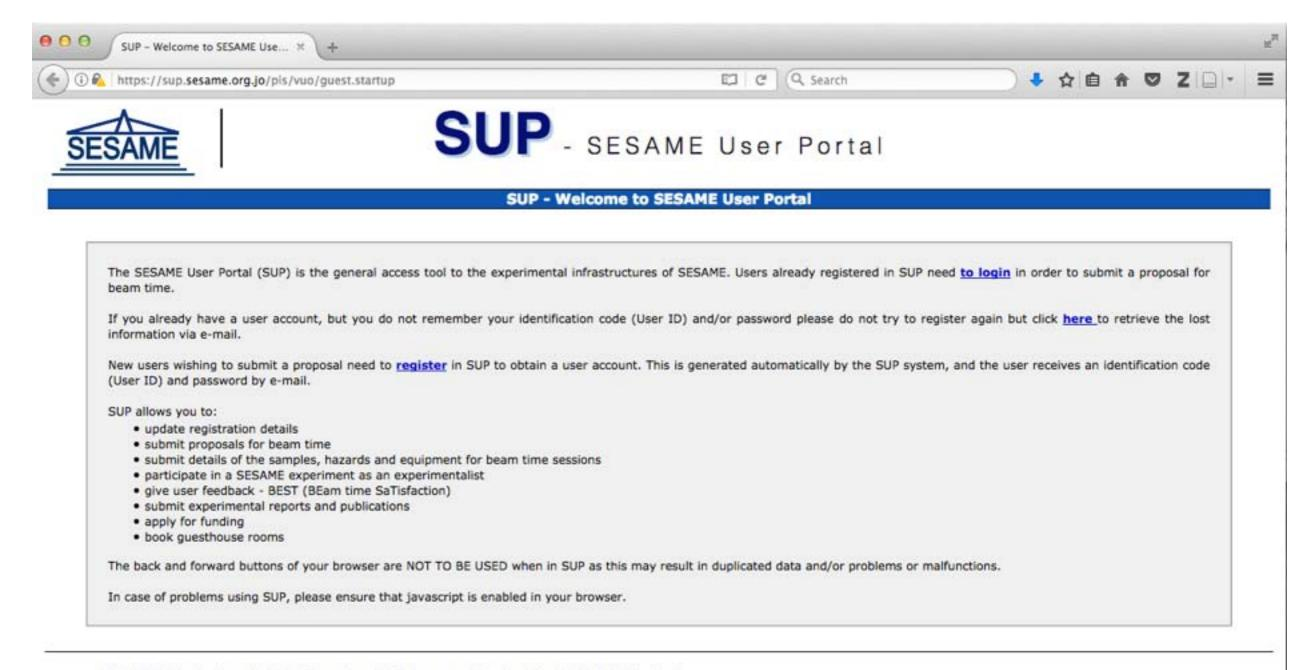
Simulated brilliance of the IVU18 for the MX beamline for 18.5 mm period length and minimum magnetic gap of 5.3 mm. The phase error of 2.5 degree has been considered in this simulation.



SESAME "Call O"



SESAME



SESAME | Synchrotron-light for Experimental Science and Applications in the Middle East

Disclaimer

Address: P.O. Box 7 Allan 19252 Jordan

SUP contacts

Other contact information: Telephone: (+962-5) 3511348, ext. 228 Fax: (+962-5) 3511423 www.sesame.org.jo

Useful links on SESAME website: SESAME User Policy Evaluation of Proposals



Privacy policy



More than 150 registered users 55 submitted proposals

Country	XAFS/XRF	IR	Total
COLOMBIA	0	1	1
CYPRUS	1	2	3
EGYPT	6	4	10
FRANCE	0	1	1
IRAN, ISLAMIC REPUBLIC OF	2	3	5
ITALY	1	1	2
JORDAN	2	2	4
KENYA	2	0	2
PAKISTAN	7	4	11
PALESTINIAN AUTHORITY	0	1	1
SWEDEN	1	0	1
TURKEY	14	0	14
TOTAL	36	19	55



Distinguished international experts accepted to be members of the SESAME Proposal Review Committee (PRC)

- Sofia Diaz-Moreno (DIAMOND, XAFS/XRF)
- Tom Ellis (Un. of Saskatchewan, IR)
- Samar Hasnain (Un. of Liverpool, XAFS/XRF), Chair
- Carol Hirschmugl (Un. of Wisconsin, IR)
- Bruce Ravel (NIST@NSLS-II, XAFS/XRF)
- Lisa Vaccari (Elettra, IR)

Proposals are under evaluation



SUC (SESAME Users' Committee

The purpose of the SESAME Users' Committee, hereinafter referred to as the "SUC", is to promote research at SESAME by providing a platform for interaction between those who use SESAME for their research and the SESAME management, and for communication between the users and with users of other synchrotron radiation laboratories.

Within this framework:

• the SUC, representing researchers from the SESAME Members, will have a channel through which it may communicate to the SESAME management information on the requirements and wishes of users of the SESAME Members; and

• the SESAME management will have a platform through which it may bring to the attention of users information on current and future plans for the facility.



OPEN SESAME

Approved 3 year project, starting on January 1 2017

Participant No.	Participant organisation name	Country
1	Installation Europeenne de Rayonnement Synchrotron (ESRF)	FR
2	Consorcio para la Construcción, Equipamiento y Explotación del Laboratorio de Luz Sincrotrón (CELLS)	ES
3	The Cyprus Institute (CYI)	CY
4	Deutsches Elektronen-Synchrotron (DESY)	DE
5	Sincrotrone Trieste (ELETTRA)	IT
6	Istituto Nazionale Fisica Nucleare (INFN)	IT
7	Instruct Academic Services Limited (Instruct)	UK
8	Synchrotron-light for Experimental Science and Applications in the Middle East (SESAME)	JO
9	Société Civile Synchrotron Soleil (SOLEIL)	FR
10	European Organization for Nuclear Research (CERN)	СН
11	Centre National de la Recherche Scientifique (CNRS)	FR



SESAME

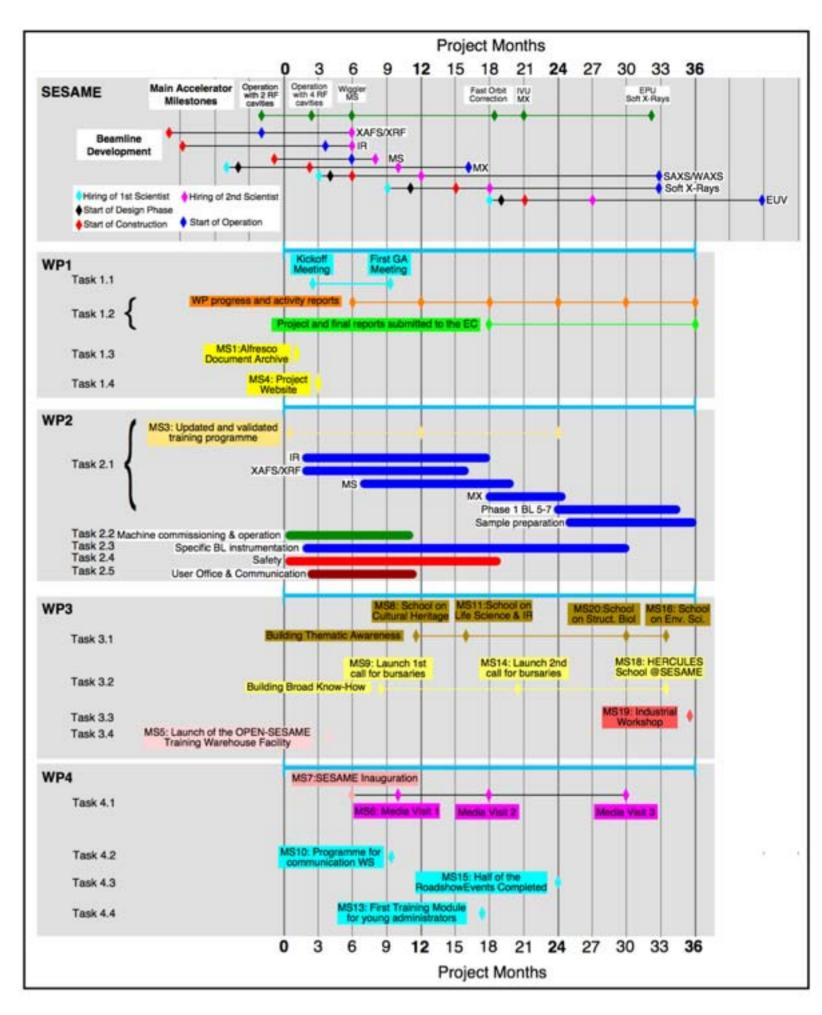
OPEN SESAME strong links with the SESAME development plans

WP1: Management and dissemination

WP2: SESAME staff training and exchange programme

WP3: Building user capacity in the local science and technology landscape

WP4: Integration of SESAME into public and social-economic landscapes





- Users Meetings, Workshops, Individual Training (Visits, Fellowships..)
- Funding from

International Organisations: IAEA, UNESCO, ICTP, ESRF

External National Organisations & Synchrotron Labs: Brazil, France, Germany, Italy, Japan, Portugal, Spain, Sweden, Switzerland, Taiwan, UK, USA (DoE)

Organisations from Member States: Cyprus, Egypt, Iran, Israel, Jordan, Turkey

Scientific Societies: APS + EPS + IOP + DPG + ACS + NAS

Foundations: Lounsbery

LinkSCEEM Project (Cyprus): High Performance Computing (HPC) in the Eastern Mediterranean Region

Topics include: Accelerator Physics, Beamlines, Scientific Applications



International Support

ANKA, Germany **Brazilian Light Source, Brazil** Elettra, Italy **ESRF, France Daresbury Laboratory, UK DESY, Germany** LURE, FRance MAX-Lab, Sweden Swiss Light Sourse, Switzerland **ALBA-Cells**, Spain Diamond, UK Taiwan Light Source, Taiwan **SOLEIL, France**

UNESCO DoE, USA IAEA ICTP APS-EPS-IoP-DPG -SIF JSPS Portugal Canon Foundation Lounsbery Foundation



Conclusions

There are challenges

<u>Stable financial support</u>; attracting new members from the Gulf and the Mahgreb (new members are welcome); making up for the shortage in the human and financial resources of the members; solving problems involving travel restrictions; finding funding for provision of full energy and current, conference centre, full suite of Phase I beamlines,....

But great progress has been achieved

SESAME is working politically and technically

The training program is building capacity in the region

The voluntary contributions (agreed March 2012) constitute a major step forward and make it possible to plan for commissioning to begin in 2016.



Conclusions

There are challenges

<u>Stable financial support</u>; attracting new members from the Gulf and the Mahgreb (new members are welcome); making up for the shortage in the human and financial resources of the members; solving problems involving travel restrictions; finding funding for provision of full energy and current, conference centre, full suite of Phase I beamlines,....

But great progress has been achieved

SESAME is working politically and technically

The training program is building capacity in the region

The voluntary contributions (agreed March 2012) constitute a major step forward and make it possible to plan for commissioning to begin in 2016.

Further information: giorgio.paolucci@sesame.org.jo