



Performance of Small-Gap Undulators at the SLS Intermediate Energy Storage Ring

> Gerhard Ingold Paul Scherrer Institut Laboratory for Synchrotron Radiation FEMTO Group

"New Frontiers in Insertion Devices" Satellite Workshop / XIV Users Meeting Sincrotrone Trieste November 20-21, 2006





In Vacuum Undulators at SLS

Performance of Small-Gap Undulators at the SLS Intermediate Energy Storage Ring

G. Ingold, M. Boege, W. Bulgheroni, A. Keller, J. Krempaski, C. Schulze-Briese, L. Schulz, T. Schmidt, D. Zimoch* and T. Hara, T. Tanaka, H. Kitamura[†]

* Swiss Light Source, Paul Scherrer Institute, CH-5232 Villigen, Switzerland †RIKEN/SPring-8, 1-1-1 Koutu, Mikazuki-cho, Sayo-gun, Hyogo 679-5148, Japan

Abstract. The Swiss Light Source (SLS) at the Paul Scherrer Institut (PSI) became the first medium energy synchrotron user facility to rely on the high harmonic operation of small gap, short period undulators to extend high brightness radiation into a regime (3-18 keV) otherwise only accessible using lower brightness wigglers or operation at higher electron beam energy. Today several facilities with beam energy 2-3 GeV follow a similar route. A PSI/SPring-8 collaboration was formed to install and operate the first in-vacuum undulator shortly after commissioning of the SLS storage ring (2.4 GeV) in 2001. The goal of the joint project was to prove that high harmonic operation of small period undulators at small gaps is a valid concept to operate the PX-I beamline at 1 Å under user operation conditions. The performance of the PX-I beamline proved to be excellent and launched the installation of 4 new in-vacuum undulators. Having routinely operated such devices for 5 years, our experience confirms that (1) the concept of operating short period undulators (19-24 mm) on higher harmonics (11./13.) is valid, (2) a reliable small gap (5-6 mm) undulator operation is feasible in the presence of top-up injection, and (3) during gap scans the photon beam can be stabilized to sub-µ rad precesion using non-intercepting photon beam monitors.


Keywords: short period undulator, high harmonic operation, x-ray beam stability. PACS: 41.85.Lc, 41.60.Ap, 42.65.Ky

(G. Ingold et al., SRI 2006, Korea, May 28 - June 2, 2006.)





First In Vacuum Undulator Installed at SLS: U24 (in 2001)

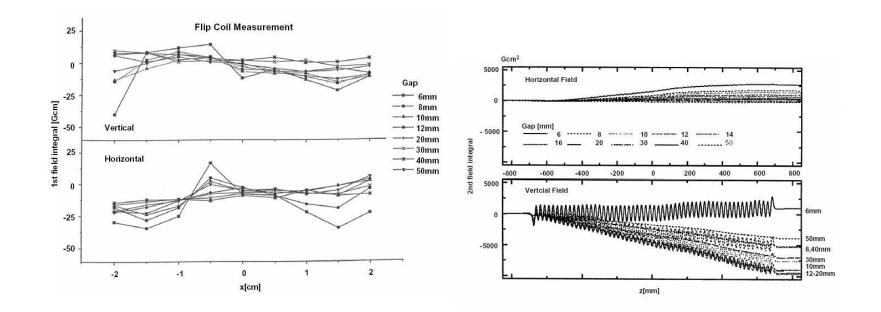


PSI/SPring-8 Collaboration





U24 Undulator: Magnetic Performance



- Measurement: 1st field integrals (flip coil), 2nd field integrals (hall probe)
- **Phase error:** < 2.5⁰
- Optimization: magnet module swapping (T. Tanaka et al., NIM 465 (2001) 600.)
- New U19 undulator: specification according to U24 performance
- •Decision: new undulators are ordered at companies who are responsible for magnetic measurements and optimization according to SLS specifications






	Magnet	tic Specifi cati	ons		
Specifications:	Multipoles:	50 G 60 G/cm 100 G/cm2	Quadrupole (norm & skew) Sextupole Octupole		
	Accepted field integral variation				
		+- 20 Gcm +- 50 Gcm	within +- 10 mm within +- 20 mm		
	Phase error	< 2.5 degree m	าร		
	Taper	< 5 μm			
Status:	4 U19 in-vac undulators installed Gap range: 5 (4.5) – 8.5 (12) mm (3 -20 keV) 12 keV: 9 th harmonic, 17 keV: 13 th harmonic				
	All undulators within specs (i.e. phase errors < 2.5 degree exception: SLS 5L (3.5 degree for 6 – 8 mm) 20% (40%) reduction for 12 (17) keV				

• Experience: 4 in-vacuum undulators (and 5 polarized undulators) are operated during top-up operation. There is no indication any ID is limiting the dynamic aperture.





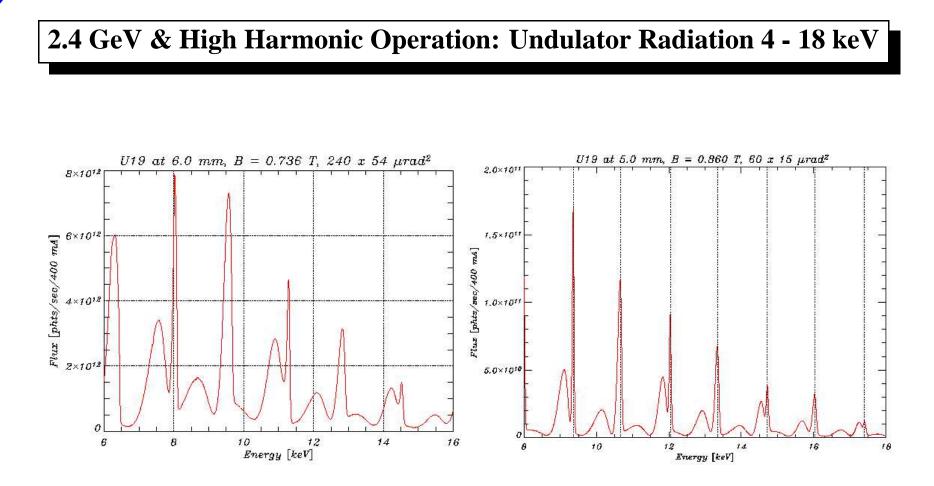
New: Short Period, Small Gap Undulator U19



Measured flux at 2.4 GeV & 8 keV: $8 \cdot 10^{12}$ ph/s/400 mA/0.01% bw (gap: 6 mm) [Installed at 4 beamlines: μ XAS/FEMTO, PX-I, PX-II, cSAXS]







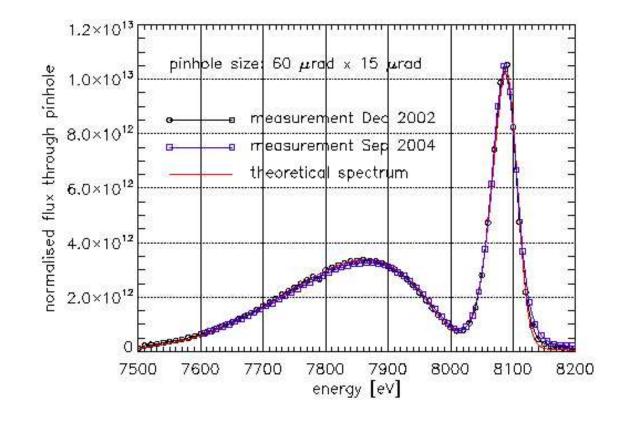
- The SLS became the first medium energy user facility to rely on the high harmonic operation of small gap, short period undulators to reach $\simeq 18$ keV



╽═╁═┥╽



Small Gap Operation \leftrightarrow **Risk of Radiation Damage**



- U24 measured spectrum (7th harmonic): no indication of radiation damage
- No change in spectral performance: 3.5 years of operation (ca. 2.5 years in top-up mode)
- Magnet: NEOMAX-32EH (not the most resistive material, see Bizen et al., SPring-8)





Magnet Materials

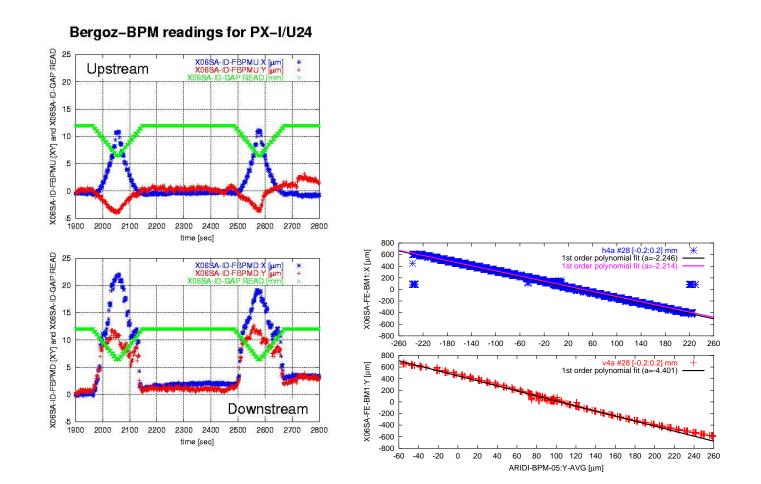
	Sumitomo I	Sumitomo II	Danfysik
Magnets	NdFeB	NdFeB	Sm ₂ Co ₁₇
	NEOMAX-32EH	NEOMAX-27VH	RECOMA 28
Poles	Permendur	Permendur	Armco
Br reached	1.11 – 1.19 T 1.158 T	1.02 – 1.1 T 1.095 T	1.05 T
Hcj	> 30 kOe	> 36 kOe	25 kOe
nom/min gap	5/5.5mm	5/4.5 mm	5/4.5 mm
Beff	0.939 T	0.871 T	0.86 T
Keff	1.67	1.55	1.53

• 3 different magnet materials used: check possible radiation damage by spectral performance

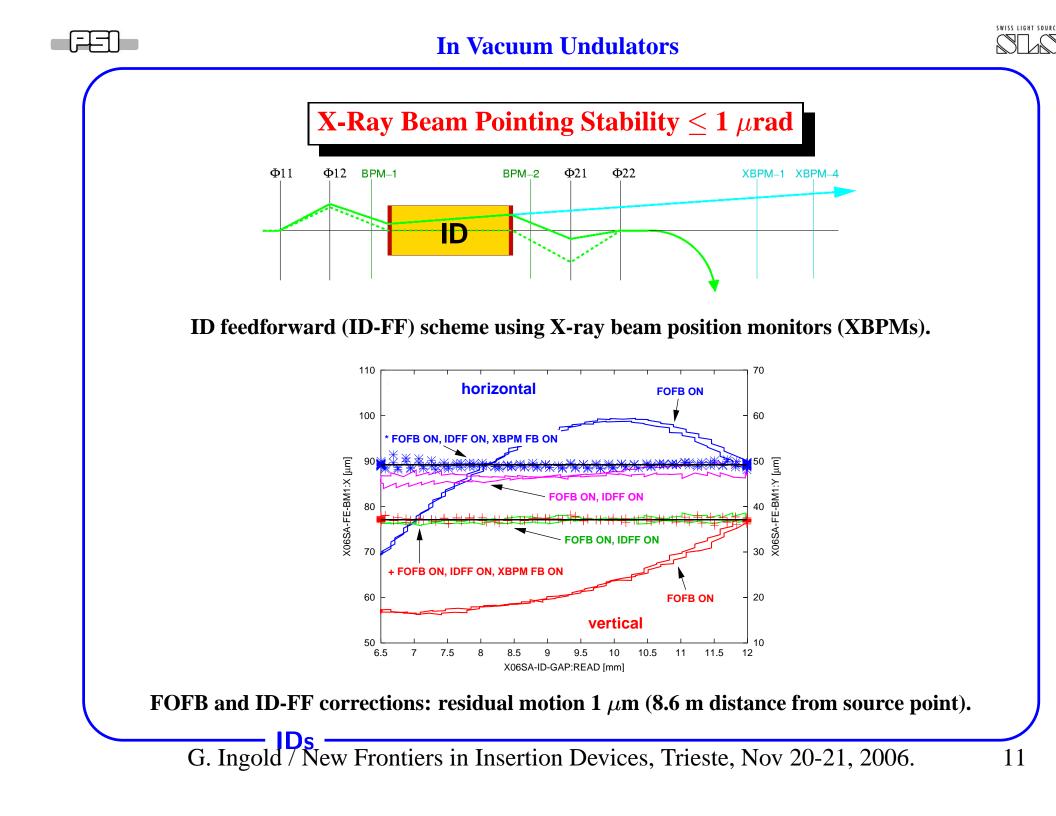








(a) FF and FOFB corrections switched off: change of local BPM readings with gap
(b) XBPM calibration: linear dependence on parallel e-beam displacement in the undulator








Undulator Construction: Vendor & PSI







Undulator Magnetic Measurements: Stretched & Pulsed Wire




• Magnetic measurements after delivery: 1st & 2nd integral (stretched wire) and trajectory straightness (pulsed wire)



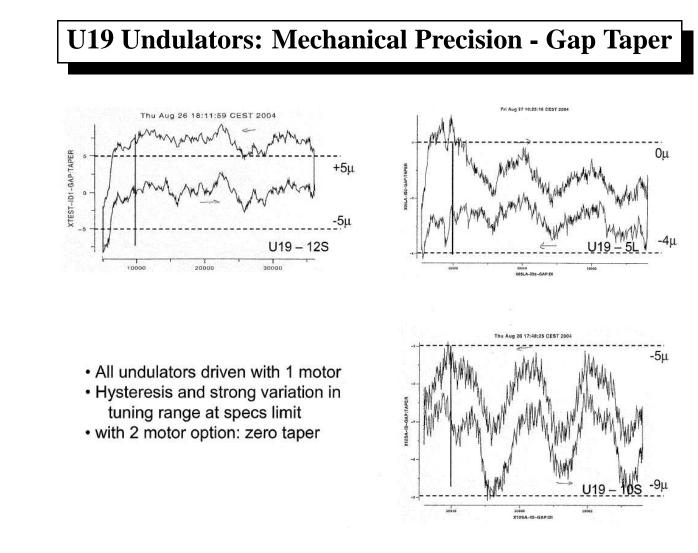


U19 In-Vac Undulator: Installion at the SLS Storage Ring



• In-situ alignmnent (\leq 50 μ m): undulator installed on mover system • Gap-reading: linear encoders (shielded) attached to the outer backing beam






- Measurement of mechanical gap taper (linear vs. rotary encoder), specified: \leq 5 μ m
- \bullet Achieved (for 3 IDs) with 1-motor operation (optional: 2-motor operation for taper \simeq 1 $\mu m)$





Flexible Taper Transitions



• Failure concerning in-vac undulator operation at SLS in 5 years: 2 water failures

• Critical: pipes for internal water-cooling; flexible taper (leak developed, reason unknown)





Conclusions

- In-vacuum undulators are a proven technology
- High harmonic operation at intermediate energy storage rings is a valid concept
- No radiation damage has been observed (under conditions of top-up operation)
- High performance (hybrid) in-vac undulators are commercially available
- Next step at SLS: cryogenic in-vac undulator to replace high field, short period wiggler